MAT	VECTOR C/	ALCULUS,	CATEGORY	L	Т	Ρ	CREDIT	Year	of
102	DIFFERENTIAL EQUATIO						Introduction		
	TRANSFORMS	BSC	3	1	0	4	2019		

**Preamble:** This course introduces the concepts and applications of differentiation and integration of vector valued functions, differential equations, Laplace and Fourier Transforms. The objective of this course is to familiarize the prospective engineers with some advanced concepts and methods in Mathematics which include the Calculus of vector valued functions, ordinary differential equations and basic transforms such as Laplace and Fourier Transforms which are invaluable for any engineer's mathematical tool box. The topics treated in this course have applications in all branches of engineering.

Prerequisite: Calculus of single and multi variable functions.

**Course Outcomes**: After the completion of the course the student will be able to

CO 1	Compute the derivatives and line integrals of vector functions and learn their applications							
CO 2	Evaluate surface and volume integrals and learn their inter-relations and applications.							
CO 3	Solve homogeneous and non-homogeneous linear differential equation with constant							
	coefficients							
CO 4	Compute Laplace transform and apply them to solve ODEs arising in engineering							
CO 5	Determine the Fourier transforms of functions and apply them to solve problems arising in							
	engineering							

# Mapping of course outcomes with program outcomes

	PO 1	PO	PO 3	PO 4	PO 5	PO 6	PO 7	PO	PO 9	PO 10	PO 11	PO 12
		2						8				
CO 1	3	3	3	3	2	1			1	2		2
CO 2	3	3	3	3	2	1			1	2		2
CO 3	3	3	3	3	2	1			1	2		2
CO 4	3	3	3	3	2	1			1	2		2
CO 5	3	3	3	3	2	1			1	2		2

#### Assessment Pattern

Bloom's Category	Continuous Asse	ssment Tests	End Semester Examination
	Test 1	Test 2	(Marks)
	(Marks	(Marks)	
Remember	10	10	20
Understand	20	20	40
Apply	20	20	40
Analyse			
Evaluate			

Create
--------

#### **Mark distribution**

Total Marks	CIE (Marks)	ESE (Marks)	ESE Duration
150	50	100	3 hours
Continuous In	ternal Evaluation Patt	ern:	l de
Attendance	A State State of State	: 10	) marks
Continuous As	ssessment Test (2 num	bers) : 25	5 marks
Assignment/C	uiz/Course project	: 15	5 marks

**Assignments:** Assignment should include specific problems highlighting the applications of the methods introduced in this course in science and engineering.

**End Semester Examination Pattern:** There will be two parts; Part A and Part B. Part A contain 10 questions with 2 questions from each module, having 3 marks for each question. Students should answer all questions. Part B contains 2 questions from each module of which student should answer any one. Each question can have maximum 2 sub-divisions and carry 14 marks.

#### **Course Level Assessment Questions**

**Course Outcome 1 (CO1):** Compute the derivatives and line integrals of vector functions and learn their applications

- 1. How would you calculate the speed, velocity and acceleration at any instant of a particle moving in space whose position vector at time t is r(t)?
- 2. Find the work done by the force field  $F = (e^x y^3)i + (\cos y + x^3)$  a particle that travels once around the unit circle centred at origin having radius 1.
- 3. When do you say that a vector field is conservative? What are the implications if a vector field is conservative?

**Course Outcome 2 (CO2):** Evaluate surface and volume integrals and learn their inter-relations and applications

- 1. Write any one application each of line integral, double integral and surface integral.
- 2. Use the divergence theorem to find the outward flux of the vector field F(x, y, z) = zk across the

$$x^2 + y^2 + z^2 = a^2$$

3. State Greens theorem. Use Green's theorem to express the area of a plane region bounded by a curve as a line integral.

**Course Outcome 3 (CO3):** Solve homogeneous and non-homogeneous linear differential equation with constant coefficients

1. If  $y_1(x)$  and  $y_2(x)$  are solutions of y'' + py' + qy = 0, where p, q are constants, show that

 $y_1(x) + y_2(x)$  is also a solution.

- 2. Solve the differential equation  $y'' + y = 0.001x^2$  using method of undetermined coefficient.
- 3. Solve the differential equation of  $y^{''} 3y' + 3y' y = e^x x 1$ .

**Course Outcome 4 (CO4):** Compute Laplace transform and apply them to solve ODEs arising in engineering

- 1. What is the inverse Laplace Transform of  $(s) = \frac{3s-137}{s^2+2s+4}$ ?
- 2. Find Laplace Transform of Unit step function.
- 3. Solve the differential equation of  $y'' + 9y = \delta\left(t \frac{\pi}{2}\right)$ ? Given y(0) = 2, y'(0) = 0

**Course Outcome 5(CO5):** Determine the Fourier transforms of functions and apply them to solve problems arising in engineering

- 1. Find the Fourier integral representation of function defined by  $f(x) = e^{-x}$  for x > 0 and f(x) = 0 for x < 0.
- 2. What are the conditions for the existence of Fourier Transform of a function f(x)?
- 3. Find the Fourier transform of f(x) = 1 for |x| < 1 and f(x) = 0 otherwise.

### **Model Question paper**

QP CODE:

Reg No:

Name :\_\_\_\_\_

APJ ABDUL KALAM TECHNOLOGICAL UNIVERSITY FIRST SEMESTER B.TECH DEGREE EXAMINATION, MONTH & YEAR

Course Code: MAT 102

Max. Marks: 100

**Duration: 3 Hours** 

#### **VECTOR CALCULUS, DIFFERENTIAL EQUATIONS AND TRANSFORMS**

(2019-Scheme)

(Common to all branches)

PAGES:3

#### PART A

#### (Answer all questions. Each question carries 3 marks)

- 1. Is the vector r where r = xi + yj + zk conservative. Justify your answer.
- 2. State Greens theorem including all the required hypotheses
- 3. What is the outward flux of F(x, y, z) = xi + yj + zk across any unit cube.
- 4. What is the relationship between Green's theorem and Stokes theorem?
- 5. Solve y'' + 4y' + 2.5y = 0
- 6. Does the function  $y = C_1 \cos x + C_2 \sin x$  form a solution of y'' + y = 0?. Is it the general solution? Justify your answer.
- 7. Find the Laplace transform of  $e^{-t} \sinh 4t$
- 8. Find the Laplace inverse transform of  $\frac{1}{s(s^2+\omega^2)}$ .
- 9. Given the Fourier transform  $\frac{1}{\sqrt{2}}e^{-\frac{\omega^2}{4}}$  of  $f(x) = e^{-x^2}$ , find the Fourier transform of  $xe^{-x^2}$
- 10. State the convolution theorem for Fourier transform

#### PART B

(Answer one full question from each module. Each full question carries 14 marks)

#### MODULE 1

11a) Prove that the force field  $F = e^{y}i + xe^{y}j$  is conservative in the entire xy-plane

b) Use Greens theorem to find the area enclosed by the ellipse  $\frac{x^2}{a^2} + \frac{y^2}{b^2} = 1$ 

- 12 a) Find the divergence of the vector field  $F = \frac{c}{(x^2+y^2+z^2)^{3/2}}(xi+yj+zk)$ 
  - b) Find the work done by the force field F(x, y, z) = xyi + yzj + xzk along C where

C is the curve  $\mathbf{r}(t) = t\mathbf{i} + t^2\mathbf{j} + t^3\mathbf{k}$ 

#### **MODULE II**

13 a) Use divergence theorem to find the outward flux of the vector field

 $F = 2xi + 3yj + z^3k$  across the unit cube bounded by or x = 0, y = 0, z = 0, x = 1, y = 1, z = 1

- b) Find the circulation of F = (x z)i + (y x)j + (z xy)k using Stokes theorem around the triangle with vertices A(1,0,0), B(0,2,0) and C(0,0,1)
- 14 a) Use divergence theorem to find the volume of the cylindrical solid bounded by  $x^2 + 4x + y^2 = 7$ , z = -1, z = 4, given the vector field  $\mathbf{F} = \mathbf{x}i + \mathbf{y}j + \mathbf{z}k$ across surface of the cylinder

**b)** Use Stokes theorem to evaluate  $\int_{C} F dr$  where  $F = x^{2}i + 3xj - y^{3}k$  where Cis

the circle  $x^2 + y^2 = 1$  in the xy- plane with counterclockwise orientation looking

down the positive z-axis

#### **MODULE III**

15 a) Solve  $y'' + 4y' + 4y = x^2 + e^{-x} \cos x$ b) Solve  $y''' - 3y'' + 3y' - y = e^x - x - 1$ 16 a) Solve  $y''' + 3y'' + 3y' + y = 30e^{-x}giveny(0) = 3, y'(0) = -3$ , y''(0) = -47b) Using method of variation of parameters, solve  $y'' + y = \sec x$ 

# MODULE IV

17 a) Find the inverse Laplace transform of  $F(s) = \frac{2(e^{-s}-e^{-3s})}{s^2-4}$ 

b) Solve the differential equation  $y'' + 16y = 4\delta(t - 3\pi)$ ; y(0) = 2, y'(0) = 0 using Laplace transform

- 18 a) Solve y'' + 3y' + 2y = f(t) where f(t) = 1 for 0 < t < 1 and f(t) = 1 for t > 1using Laplace transform
  - b) Apply convolution theorem to find the Laplace inverse transform of  $\frac{1}{s^2(s^2+\omega^2)}$

#### **MODULE V**

19 a) Find the Fourier cosine integral representation for  $f(x) = e^{-kx}$  for x > 0 and

k > 0 and hence evaluate  $\int_0^\infty \frac{\cos wx}{k^2 + w^2}$  the function

- b) Does the Fourier sine transform  $f(x) = x^{-1} \sin x$  for  $0 < x < \infty$  exist? Justify your answer
- 20 a) Find the Fourier transform of f(x) = |x| for |x| < 1 and f(x) = 0 otherwise
  - b) Find the Fourier cosine transform of  $f(x) = e^{-ax}$  for a > 0

#### Syllabus

#### Module 1 (Calculus of vector functions)

#### (Text 1: Relevant topics from sections 12.1, 12.2, 12.6, 13.6, 15.1, 15.2, 15.3)

Vector valued function of single variable, derivative of vector function and geometrical interpretation, motion along a curve-velocity, speed and acceleration. Concept of scalar and vector fields , Gradient and its properties, directional derivative , divergence and curl, Line integrals of vector fields, work as line integral, Conservative vector fields , independence of path and potential function(results without proof).

#### Module 2 (Vector integral theorems)

# (Text 1: Relevant topics from sections 15.4, 15.5, 15.6, 15.7, 15.8)

Green's theorem (for simply connected domains, without proof) and applications to evaluating line integrals and finding areas. Surface integrals over surfaces of the form z = g(x, y), y = g(x, z) or x = g(y, z), Flux integrals over surfaces of the form z = g(x, y), y = g(x, z) or x = g(y, z), divergence theorem (without proof) and its applications to finding flux integrals, Stokes' theorem (without proof) and its applications to finding line integrals of vector fields and work done.

#### Module- 3 (Ordinary differential equations)

#### (Text 2: Relevant topics from sections 2.1, 2.2, 2.5, 2.6, 2.7, 2.10, 3.1, 3.2, 3.3)

Homogenous linear differential equation of second order, superposition principle, general solution, homogenous linear ODEs with constant coefficients-general solution. Solution of Euler-Cauchy equations (second order only). Existence and uniqueness (without proof). Non homogenous linear ODEs-general solution, solution by the method of undetermined coefficients (for the right hand side of the form  $x^n$ ,  $e^{kx}$ , sinax, cosax,  $e^{kx}sinaxe^{kx}cosax$  and their linear combinations), methods of variation of parameters. Solution of higher order equations-homogeneous and non-homogeneous with constant coefficient using method of undetermined coefficient.

#### Module- 4 (Laplace transforms)

#### (Text 2: Relevant topics from sections 6.1,6.2,6.3,6.4,6.5)

Laplace Transform and its inverse ,Existence theorem ( without proof) , linearity,Laplace transform of basic functions, first shifting theorem, Laplace transform of derivatives and integrals, solution of differential equations using Laplace transform, Unit step function, Second shifting theorems. Dirac delta function and its Laplace transform, Solution of ordinary differential equation involving unit step function and Dirac delta functions. Convolution theorem(without proof)and its application to finding inverse Laplace transform of products of functions.

#### Module-5 (Fourier Tranforms)

#### (Text 2: Relevant topics from sections 11.7,11.8, 11.9)

Fourier integral representation, Fourier sine and cosine integrals. Fourier sine and cosine transforms, inverse sine and cosine transform. Fourier transform and inverse Fourier transform, basic properties. The Fourier transform of derivatives. Convolution theorem (without proof)

#### **Text Books**

- 1. H. Anton, I. Biven S.Davis, "Calculus", Wiley, 10<sup>th</sup> edition, 2015.
- 2. Erwin Kreyszig, "Advanced Engineering Mathematics", Wiley, 10<sup>th</sup> edition, 2015.


#### **Reference Books**

- 1. J. Stewart, Essential Calculus, Cengage, 2<sup>nd</sup> edition, 2017
- 2. G.B. Thomas and R.L. Finney, Calculus and Analytic geometry, 9 th Edition, Pearson, Reprint, 2002.
- 3. Peter O Neil, Advanced Engineering Mathematics, 7th Edition, Thomson, 2007.
- Louis C Barret, C Ray Wylie, "Advanced Engineering Mathematics", Tata McGraw Hill, 6<sup>th</sup> edition, 2003.
- 5. VeerarajanT."Engineering Mathematics for first year", Tata McGraw Hill, 2008.
- 6. B.S. Grewal, Higher Engineering Mathematics, Khanna Publishers, 36<sup>th</sup> edition, 2010.
- 7. Srimanta Pal, Subodh C. Bhunia, "Engineering Mathematics", Oxford University Press, 2015.
- 8. Ronald N. Bracewell, "The Fourier Transform and its Applications", McGraw Hill International Editions, 2000.

#### Course Contents and Lecture Schedule

No	Topic	No. of Lectures
1	Calculus of vector functions (9 hours)	
1.1	Vector valued function of a scalar variable - derivative of vector valued function of scalar variable t-geometrical meaning	2
1.2	Motion along a curve-speed , velocity, acceleration	1
1.3	Gradient and its properties, directional derivative , divergent and curl	3
1.4	Line integrals with respect to arc length, line integrals of vector fields. Work done as line integral	2
1.5	Conservative vector field, independence of path, potential function	1

2	Vector integral theorems( 9 hours)	
2.1	Green's theorem and it's applications	2
2.2	Surface integrals , flux integral and their evaluation	3
2.3	Divergence theorem and applications	2
2.4	Stokes theorem and applications	2
3	Ordinary Differential Equations (9 hours)	
3.1	Homogenous linear equation of second order, Superposition principle, general solution	1
3.2	Homogenous linear ODEs of second order with constant coefficients	2
3.3	Second order Euler-Cauchy equation	1
3.4	Non homogenous linear differential equations of second order with constant coefficient-solution by undetermined coefficients, variation of parameters.	3
3.5	Higher order equations with constant coefficients	2
4	Laplace Transform (10 hours)	
4.1	Laplace Transform , inverse Transform, Linearity, First shifting theorem, transform of basic functions	2
4.2	Transform of derivatives and integrals	1
4.3	Solution of Differential equations, Initial value problems by Laplace transform method.	2
4.4	Unit step function Second shifting theorem	2
4.5	Dirac Delta function and solution of ODE involving Dirac delta function	2
4.6	Convolution and related problems.	1
5	Fourier Transform (8 hours)	
5.1	Fourier integral representation	1
5.2	Fourier Cosine and Sine integrals and transforms	2
5.3	Complex Fourier integral representation, Fourier transform and its inverse transforms, basic properties	3
5.4	Fourier transform of derivatives, Convolution theorem	2



PHT	ENGINEERING PHYSICS A	CATEGORY	L	Т	Ρ	CREDIT	YEAR OF
100	(FOR CIRCUIT BRANCHES)						INTRODUCTION
		BSC	3	1	0	4	2019

**Preamble:** The aim of the Engineering Physics Program is to offer students a solid background in the fundamentals of Physics and to impart that knowledge in engineering disciplines. The program is designed to develop scientific attitudes and enable the students to correlate the concepts of Physics with the core programmes

Prerequisite: Higher secondary level Physics, Mathematical course on vector calculus, differential equations and linear algebra

Course Outcomes: After the completion of the course the student will be able to

CO 1	Compute the quantitative aspects of waves and oscillations in engineering systems.
CO 2	Apply the interaction of light with matter through interference, diffraction and identify
	these phenomena in different natural optical processes and optical instruments.
CO 3	Analyze the behaviour of matter in the atomic and subatomic level through the principles of
	quantum mechanics to perceive the microscopic processes in electronic devices.
CO 4	Classify the properties of magnetic materials and apply vector calculus to static magnetic
	fields and use Maxwell's equations to diverse engineering problems
CO 5	Analyze the principles behind various superconducting applications, explain the working of
	solid state lighting devices and fibre optic communication system

# Mapping of course outcomes with program outcomes

$\square$	PO 1	PO 2	PO 3	PO 4	PO 5	PO 6	PO 7	PO 8	PO 9	PO 10	PO 11	PO 12
CO 1	3	2		0				1	2			1
CO 2	3	2						1	2			1
CO 3	3	2						1	2			1
CO 4	3	1			100	23.3	1	1	2			1
CO 5	3	1						1	2			1

#### **Assessment Pattern**

	Continuous Asse	essment Tests			
Bloom's Category	Test 1	Test 2	End Semester Examination (Marks)		
	(Marks)	(Marks)			
Remember	15	15	30		
Understand	25	25	50		
Apply	10	10	20		

Analyse		
Evaluate		
Create		

#### **Mark distribution**

Total Marks	CIE marks	ESE marks	ESE Duration		ΎΙ.
150	50	100	3 hours	N/S	1127

Attendance	:	10	marks
Continuous Assessment Test (2 numbers)	:	25	marks
Assignment/Quiz/Course project	:	15	marks

**End Semester Examination Pattern:** There will be two parts; Part A and Part B. Part A contain 10 questions with 2 questions from each module, having 3 marks for each question. Students should answer all questions. Part B contains 2 questions from each module of which student should answer any one. Each question can have maximum 2 sub-divisions and carry 14 marks.

### **Course Level Assessment Questions**

#### Course Outcome 1 (CO1):

- 1. Explain the effect of damping force on oscillators.
- 2. Distinguish between transverse and longitudinal waves.
- 3. (a) Derive an expression for the fundamental frequency of transverse vibration in a stretched string.
  - (b) Calculate the fundamental frequency of a string of length 2 m weighing 6 g kept stretched by a load of 600 kg.

#### Course Outcome 2 (CO2):

- 1. Explain colours in thin films.
- 2. Distinguish between Fresnel and Fraunhofer diffraction.
- 3. (a) Explain the formation of Newton's rings and obtain the expression for radii of bright and dark rings in reflected system. Also explain how it is used to determine the wavelength of a monochromatic source of light.
  - (b) A liquid of refractive index  $\mu$  is introduced between the lens and glass plate.

What happens to the fringe system? Justify your answer.

#### Course Outcome 3 (CO3):

- 1. Give the physical significance of wave function ?
- 2. What are excitons ?
- 3. (a) Solve Schrodinger equation for a particle in a one dimensional box and obtain its energy eigen values and normalised wave functions.
- (b) Calculate the first three energy values of an electron in a one dimensional box of width 1 A<sup>0</sup> in electron volt.

# Course Outcome 4 (CO4):

- 1. Compare displacement current and conduction current.
- 2. Mention any four properties of ferro magnetic materials.
- 3. (a) Starting from Maxwell's equations, derive the free space electromagnetic wave equation and show that velocity of electromagnetic wave is 1/  $(\mu_0 \epsilon_0)^{\frac{14}{2}}$

(b) An electromagnetic wave is described by E = 100 exp  $8\pi i [10^{14} t - (10^{6} z / 3)]$  V/m. Find the direction of propagation of the wave,speed of the wave and magnetic flux density in the wave.

#### Course Outcome 5 (CO5):

- 1. Explain the working of a solar cell.
- 2. Distinguish between Type I and Type II super conductors.
- 3. (a) Define numerical aperture and derive an expression for it.
  - (b) Explain the working of intensity modulated fibre optic sensor.

Model Question	paper
----------------	-------

QP CODE:	PAGES:3
Reg No:	
Name :	
APJ ABDUL KALAM TECHNOLOGICAL UNIVERSITY I MONTH Course Code Course Name: Engi	& YEAR 2: PHT 100
Max. Marks: 100	Duration: 3 Hours
PAR	ГА
Answer all Questions. Each	question carries 3 Marks
1. Compare electrical and mechanical oscillators	
2. Distinguish between longitudinal and transverse	waves
3. Write a short note on antireflection coating.	
4. Diffraction of light is not as evident in daily exper	ience as that of sound waves. Give reason.
5. State and explain Heisenberg's Uncertainty princi	ple. With the help of it explain natural
line broadening.	5 W 7
6. Explain surface to volume ratio of nanomaterials.	
7. State Faraday's laws of electromagnetic induction	1
8. Compare displacement current and conduction o	surrent
9. List four important applications of superconducto	ors.
10. Give the working principle of LED.	(10x3=30)
PAR	ГВ

Answer any one full question from each module. Each question carries 14 Marks

Module 1

- 11. (a) Derive the differential equation of damped harmonic oscillator and deduce its solution. Discuss the cases of over damped, critically damped and under damped cases. (10)
  - (b) The frequency of a tuning fork is 500 Hz and its Q factor is  $7 \times 10^{4}$ . Find the relaxation time. Also calculate the time after which its energy becomes 1/10 of its initial undamped value.(4)
- 12. (a) Derive an expression for the velocity of propagation of a transverse wave in a stretched string. Deduce laws of transverse vibrations. (10)
- (b) The equation of transverse vibration of a stretched string is given by y =0.00327 sin (72.1x-2.72t)m, in which the numerical constants are in S.I units. Evaluate (i) Amplitude (ii) Wavelength (iii) Frequency and (iv) Velocity of the wave.

#### Module 2

- 13.(a)Explain the formation of Newton's rings and show that the radius of dark ring is proportional to the square root of natural numbers. How can we use Newton's rings experiment to determine the refractive index of a liquid.
   (10)
- (b) Two pieces of plane glass are placed together with a piece of paper between two at one end. Find the angle of the wedge in seconds if the film is viewed with a monochromatic light of wavelength 4800Å. Given  $\beta = 0.0555$  cm. (4)
- 14. (a) Explain the diffraction due to a plane transmission grating. Obtain the grating equation. (10)
  - (b) A grating has 6000 lines per cm. Find the angular separation of the two yellow lines of mercury of wavelengths 577 nm and 579 nm in the second order. (4)

#### Module 3

15.(a) Derive time dependent and independent Schrodinger equations.	(10)
---	------

- (b) An electron is confined to one dimensional potential box of length 2Å. Calculate the energies corresponding to the first and second quantum states in eV. (4)
- 16.(a) Classify nanomaterials based on dimensionality of quantum confinement and explain the following nanostructures. (i) nano sheets (ii) nano wires (iii) quantum dots. (10)
  - (b) Find the de Broglie wavelength of electron whose kinetic energy is 15 eV. (4)

#### Module 4

17.(a) State Poynting's Theorem. Calculate the value of Poynting vector at the surface of the sun if the power radiated by the sun is  $3.8 \times 10^{26}$  W and its radius is  $7 \times 10^{8}$  m. (5)

- (b) Distinguish between paramagnetic, diamagnetic and ferromagnetic materials. (9)
- 18.(a) Starting from Maxwell's Equations, derive electromagnetic wave equations in free space. (10)
  - (b) If the magnitude of **H** in a plane wave is 1 A/m, find the magnitude of **E** in free space. (4)

# Module 5

19.(a) Show that superconductors are perfect diamagnets. Distinguish between Type I and

- Type II superconductors with suitable examples. (10)
- (b) Write a short note on high temperature superconductors. (4)
- 20.(a) Define numerical aperture of an optic fibre and derive an expression for the NA of a step index fibre with a neat diagram. (10)
  - (b) Calculate the numerical aperture and acceptance angle of a fibre with a core refractive index of 1.54 and a cladding refractive index of 1.50 when the fibre is inside water of refractive index 1.33. (4)



#### Syllabus

# ENGINEERING PHYSICS A (FOR CIRCUIT BRANCHES)

#### Module 1

#### **Oscillations and Waves**

Harmonic oscillations, Damped harmonic motion-Derivation of differential equation and its solution, Over damped, Critically damped and Under damped Cases, Quality factor-Expression, Forced oscillations-Differential Equation-Derivation of expressions for amplitude and phase of forced oscillations, Amplitude Resonance-Expression for Resonant frequency, Quality factor and Sharpness of Resonance, Electrical analogy of mechanical oscillators

Wave motion- Derivation of one dimensional wave equation and its solution, Three dimensional wave equation and its solution (no derivation), Distinction between transverse and longitudinal waves, Transverse vibration in a stretched string, Statement of laws of vibration

#### Module 2

#### Wave Optics

Interference of light-Principle of superposition of waves, Theory of thin films - Cosine law (Reflected system), Derivation of the conditions of constructive and destructive Interference, Interference due to wedge shaped films -Determination of thickness and test for optical planeness, Newton's rings - Measurement of wavelength and refractive index, Antireflection coatings

Diffraction of light, Fresnel and Fraunhofer classes of diffraction, Diffraction grating-Grating equation, Rayleigh criterion for limit of resolution, Resolving and Dispersive power of a grating with expression (no derivation)

#### Module 3

#### Quantum Mechanics & Nanotechnology

Introduction for the need of Quantum mechanics, Wave nature of Particles, Uncertainty principle, Applications-Absence of electrons inside a nucleus and Natural line broadening mechanism, Formulation of time dependent and independent Schrodinger wave equations-Physical meaning of wave function, Particle in a one dimensional box- Derivation for normalised wave function and energy eigen values, Quantum Mechanical Tunnelling (Qualitative)

Introduction to nanoscience and technology, Increase in surface to volume ratio for nanomaterials, Quantum confinement in one dimension, two dimension and three dimension-Nano sheets, Nano wires and Quantum dots, Properties of nanomaterials-mechanical, electrical and optical, Applications of nanotechnology (qualitative ideas)

#### Module 4

#### Magnetism & Electro Magnetic Theory

Magnetic field and Magnetic flux density, Gauss's law for Magnetic flux density, Ampere's Circuital law, Faraday's law in terms of EMF produced by changing magnetic flux, Magnetic permeability and susceptibility, Classification of magnetic materials-para, dia and ferromagnetic materials

Fundamentals of vector calculus, concept of divergence, gradient and curl along with physical significance, Line, Surface and Volume integrals, Gauss divergence theorem & Stokes' theorem, Equation of continuity, Derivation of Maxwell's equations in vacuum, Comparison of displacement current with conduction current. Electromagnetic waves, Velocity of Electromagnetic waves in free space, Flow of energy and Poynting's vector (no derivation)

#### Module 5

#### Superconductivity & Photonics

Superconducting phenomena, Meissner effect and perfect diamagnetism, Types of superconductors-Type I and Type II, BCS Theory (Qualitative), High temperature superconductors-Applications of super conductivity

Introduction to photonics-Photonic devices-Light Emitting Diode, Photo detectors -Junction and PIN photodiodes, Solar cells-I-V Characteristics, Optic fibre-Principle of propagation of light, Types of fibres-Step index and Graded index fibres, Numerical aperture –Derivation, Fibre optic communication system (block diagram), Industrial, Medical and Technological applications of optical fibre, Fibre optic sensors-Intensity Modulated and Phase modulated sensors.

#### **Text Books**

- 1. M.N.Avadhanulu, P.G.Kshirsagar, TVS Arun Murthy "A Text book of Engineering Physics", S.Chand & Co., Revised Edition 2019
- 2. H.K.Malik , A.K. Singh, "Engineering Physics" McGraw Hill Education, Second Edition 2017

#### Reference Books

- 1. Arthur Beiser, "Concepts of Modern Physics ", Tata McGraw Hill Publications, 6th Edition 2003
- 2. D.K. Bhattacharya, Poonam Tandon, "Engineering Physics", Oxford University Press, 2015
- 3. Md.N.Khan & S.Panigrahi "Principles of Engineering Physics 1&2", Cambridge University Press, 2016
- 4. Aruldhas G., "Engineering Physics", PHI Pvt. Ltd., 2015
- 5. Ajoy Ghatak, "Optics", Mc Graw Hill Education, Sixth Edition, 2017
- 6. T. Pradeep, "Nano:The Essentials", McGraw Hill India Ltd, 2007
- 7. Halliday, Resnick, Walker, "Fundamentals of Physics", John Wiley & Sons.Inc, 2001
- David J Griffiths, "Introduction to Electrodynamics", Addison-Wesley publishing, 3rd Edition, 1999
- 9. Premlet B., "Advanced Engineering Physics", Phasor Books,10<sup>th</sup> edition,2017
- I. Dominic and. A. Nahari, "A Text Book of Engineering physics", Owl Books Publishers, Revised edition, 2016

# **Course Contents and Lecture Schedule**

No	Торіс	No. of Lectures
1	Oscillations and Waves (9 hours)	
1.1	Harmonic oscillations, Damped harmonic motion-Derivation of	2 hrs
	differential equation and its solution, Over damped, Critically damped	
	and Under damped Cases, Quality factor-Expression	
1.2	Forced oscillations-Differential Equation-Derivation of expressions for	
	amplitude and phase of forced oscillations, Amplitude Resonance-	3hrs
	Expression for Resonant frequency, Quality factor and Sharpness of	
	Resonance, Electrical analogy of mechanical oscillators	
1.3	Wave motion- Derivation of one dimensional wave equation and its	
	solution, Three dimensional wave equation and its solution (no	
	derivation)	2 hrs
1.4	Distinction between transverse and longitudinal waves. Transverse	2 hrs
2	vibration in a stretched string, Statement of laws of vibration	
2	Wave Optics (9 hours)	
2.1	Interference of light-Principle of superposition of waves, Theory of thin	2 hrs
	films - Cosine law (Reflected system), Derivation of the conditions of	
	constructive and destructive Interference	
2.2	Interference due to wedge shaped films -Determination of thickness	4 hr
	and test for optical planeness, Newton's rings - Measurement of	
	wavelength and refractive index, Antireflection coatings	
2.3	Diffraction of light, Fresnel and Fraunhofer classes of diffraction,	2 hrs
	Diffraction grating-Grating equation	
2.4	Rayleigh criterion for limit of resolution, Resolving and Dispersive	1 hr
2	power of a grating with expression (no derivation)	
3	Quantum Mechanics & Nanotechnology (9hours)	
3.1	Introduction for the need of Quantum mechanics, Wave nature of	2 hrs
	Particles, Uncertainty principle, Applications-Absence of electrons	
	inside a nucleus and Natural line broadening mechanism	
3.2	Formulation of time dependent and independent Schrodinger wave	4 hrs
	equations-Physical Meaning of wave function, Particle in a one	
	dimensional box- Derivation for normalised wave function and energy	
	eigen values, Quantum Mechanical Tunnelling (Qualitative)	
3.3	Introduction to nanoscience and technology, Increase in surface to	2 hrs
	volume ratio for nanomaterials, Quantum confinement in one	
	dimension, two dimension and three dimension-Nano sheets, Nano	
	wires and Quantum dots	
3.4	Properties of nanomaterials-mechanical, electrical and optical	1 hr
4	Applications of nanotechnology (qualitative ideas)	
4	Magnetism & Electro Magnetic Theory (9 hours)	2 5 4
4.1	Magnetic field and Magnetic flux density, Gauss's law for Magnetic flux	2 hrs

	density, Ampere's Circuital law, Faraday's law in terms of EMF produced by changing magnetic flux		
4.2	Explanation for Magnetic permeability and susceptibility Classification		1 hr
	of magnetic materials- para, dia and ferromagnetic materials		
4.3	Fundamentals of vector calculus, concept of divergence, gradient and		2 hrs
	curl along with physical significance, Line, Surface and Volume integrals,		
	Gauss divergence theorem & Stokes' theorem		
4.4	Equation of continuity, Derivation of Maxwell's equations in vacuum,	1	4 hrs
	Comparison of displacement current with conduction current.		
	Electromagnetic waves, Velocity of Electromagnetic waves in free		
	space, Flow of energy and Poynting's vector (no derivation)		
5	Superconductivity & Photonics (9hours)		
5.1	Super conducting Phenomena, Meissner effect and perfect		2 hrs
	diamagnetism, Types of superconductors-Type I and Type II		
5.2	BCS Theory (Qualitative), High temperature superconductors,		2 hrs
	Applications of super conductivity		
5.3	Introduction to photonics-Photonic devices-Light Emitting Diode, Photo		2 hrs
	detectors -Junction and PIN photodiodes, Solar cells-I-V Characteristics		
5.4	Optic fibre-Principle of propagation of light, Types of fibres-Step index		3 hrs
	and Graded index fibres, Numerical aperture –Derivation, Fibre optic		
	communication system (block diagram), Industrial, Medical and		
	Technological applications of optical fibre, Fibre optic sensors-Intensity		
	Modulated and Phase modulated sensors		



EST	ENGINEERING	CATEGORY	L	Т	Ρ	CREDIT	Year of Introduction
110	GRAPHICS	ESC	2	0	2	3	2019

**Preamble:** To enable the student to effectively perform technical communication through graphical representation as per global standards.

Prerequisite: NIL

**Course Outcomes:** After the completion of the course the student will be able to

CO 1	Draw the projection of points and lines located in different quadrants							
CO 2	Prepare multiview orthographic projections of objects by visualizing them in different							
	positions							
CO 3	Draw sectional views and develop surfaces of a given object							
CO 4	Prepare pictorial drawings using the principles of isometric and perspective projections to							
	visualize objects in three dimensions.							
CO 5	Convert 3D views to orthographic views							
CO 6	Obtain multiview projections and solid models of objects using CAD tools							

# Mapping of course outcomes with program outcomes

Sector 1

$\square$	PO	РО	РО	РО	PO	PO	РО	РО	РО	РО	РО	РО
	1	2	3	4	5	6	7	8	9	10	11	12
CO 1	3		1									
CO 2	3											
CO 3	3	1				1		-	1			
CO 4	3									1		
CO 5	3									2		
CO 6	3				3	6.000				3		

# Assessment Pattern

100	Continuous Ass	sessment Tests	
Bloom's Category	Test 1 (15 Marks)	Test 2 (15 Marks)	End Semester Examination (100 Marks)
Remember			
Understand	5		20
Apply	10	10	80
Analyse			
Evaluate			
Create			

#### **Mark distribution**

Total Marks	CIE (Marks)	ESE (Marks)	ESE Duration		
150	50	100	3 hours		

#### **Continuous Internal Evaluation Pattern:**

Attendance : 10 marks

CIA for section A carries 25 marks (15 marks for 1 test and Class work 10 marks) CIA for section B carries 15 marks (10 marks for 1 test and Class work 5 marks)

#### End Semester Examination Pattern:

ESE will be of 3 hour duration on A4 size answer booklet and will be for 100 marks. The question paper shall contain two questions from each module of Section A only. Student has to answer any one question from each module. Each question carries 20 marks.

#### **Course Level Assessment Questions**

(Questions may be framed based on the outline given under each course outcome)

#### Course Outcome 1 (CO1):

- 1. Locate points in different quadrants as per given conditions.
- 2. Problems on lines inclined to both planes .
- 3. Find True length, Inclinations and Traces of lines.

#### Course Outcome 2 (CO2)

- 1. Draw orthographic views of solids and combination solids
- 2. Draw views of solids inclined to any one reference plane.
- 3. Draw views of solids inclined to both reference planes.

#### Course Outcome 3 (CO3):

- 1. Draw views of solids sectioned by a cutting plane
- 2. Find location and inclination of cutting plane given true shape of the section
- 3. Draw development of lateral surface of solids and also its sectioned views

#### Course Outcome 4 (CO4):

- 1. Draw Isometric views/projections of soilds
- 2. Draw Isometric views/projections of combination of soilds
- 3. Draw Perspective views of Soilds

#### Course Outcome 5 (CO5):

1. Draw Orthographic views of solids from given three dimensional view

#### Course Outcome 6 (CO6):

- 1. Draw the given figure including dimensions using 2D software
- 2. Create 3D model using modelling software from the given orthographic views or 3D figure or from real 3D objects

Model Question paper
QP CODE: PAGES:3
Reg No:
Name :
APJ ABDUL KALAM TECHNOLOGICAL UNIVERSITY FIRST SEMESTER B.TECH DEGREE EXAMINATION,
MONTH & YEAR
Course Code: EST 110
ENGINEERING GRAPHICS
Max.Marks:100 Duration: 3 Hours
PART A
Answer all Questions. Each question carries 3 Marks
Instructions: Retain necessary Construction lines
Show necessary dimensions
Answer any ONE question from each module

Each question carries 20 marks

# **MODULE I**

- The end point A of a line is 20mm above HP and 10mm in front of VP. The other end of the line is 50mm above HP and 15mm behind VP. The distance between the end projectors is 70mm. Draw the projections of the line. Find the true length and true inclinations of the line with the principal planes. Also locate the traces of the line.
- 2. One end of a line is 20mm from both the principal planes of projection. The other end of the line is 50mm above HP and 40mm in front of VP. The true length of the line is 70mm. Draw the projections of the line. Find its apparent inclinations, elevation length and plan length. Also locate its traces.

#### **MODULE II**

 A pentagonal pyramid of base side 25mm and height 40mm, is resting on the ground on one of its triangular faces. The base edge of that face is inclined 30° to VP. Draw the projections of the solid. 4. A hexagonal prism has side 25mm and height 50mm has a corner of its base on the ground and the long edge containing that corner inclined at 30° to HP and 45° to VP. Draw the projections of the solid.

# MODULE III

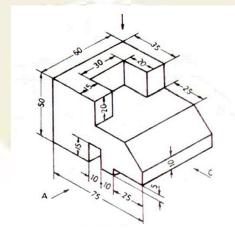
- 5. A triangular prism of base side 40mm and height 70mm is resting with its base on the ground and having an edge of the base perpendicular to VP. Section the solid such that the true shape of the section is a trapezium of parallel sides 30mm and 10mm. Draw the projections showing the true shape. Find the inclination of the cutting plane with the ground plane.
- 6. Draw the development of a pentagonal pyramid of base side 30mm and height 50mm. A string is wound from a corner of the base round the pyramid and back to the same point through the shortest distance. Show the position of the string in the elevation and plan.

# MODULE IV

- The frustum of a cone has base diameter 50mm and top diameter 40mm has a height of 60mm. It is paced centrally on top of a rectangular slab of size 80x60mm and of thickness 20mm. Draw the isometric view of the combination.
- 8. A hexagonal prism has base side 35mm and height 60mm. A sphere of diameter 40mm is placed centrally on top of it. Draw the isometric projection of the combination.

# **MODULE V**

- 9. Draw the perspective view of a pentagonal prism, 20mm side and 45mm long lying on one of its rectangular faces on the ground and having its axis perpendicular to picture plane. One of its pentagonal faces touches the picture plane and the station point is 50mm in front of PP, 25mm above the ground plane and lies in a central plane, which is 70mm to the left of the center of the prism.
- 10. Draw three orthographic views with dimensions of the object shown in figure below.



(20X5=100)

# SCHEME OF VALUATION 1. Locating the points and drawing the projections of the line – 4 marks Finding true length by any one method – 6 marks Finding true inclination with VP - 2 marks Finding true inclination with HP - 2 marks Locating horizontal trace – 2 marks Locating vertical trace – 2 marks Dimensioning and neatness – 2 marks Total = 20 marks 2. Locating the points and drawing true length of the line – 4 marks Finding projections by any method – 6 marks Finding length of elevation and plan – 2 marks Finding apparent inclinations – 2 marks Locating horizontal trace – 2 marks Locating vertical trace – 2 marks Dimensioning and neatness – 2 marks Total = 20 marks 3. Drawing initial position plan and elevation – 4 marks First inclination views – 4 marks Second inclination views -8 marks Marking invisible edges – 2 marks Dimensioning and neatness – 2 marks Total = 20 marks (Any one method or combination of methods for solving can be used. If initial position is wrong then maximum 50% marks may be allotted for the answer) 4. Drawing initial position plan and elevation – 4 marks First inclination views – 4 marks Second inclination views -8 marks Marking invisible edges – 2 marks Dimensioning and neatness – 2 marks

Total = 20 marks

(Any one method or combination of methods for solving can be used If initial position is wrong then maximum 50% marks may be allotted for the answer)

 Drawing initial position plan and elevation – 4 marks Locating section plane as per given condition – 5 marks Drawing true shape -5 marks
 Finding inclination of cutting plane – 2 marks
 Dimensioning and neatness – 2 marks

Total = 20 marks

 Drawing initial position plan and elevation – 4 marks Development of the pyramid – 6 marks Locating string in development -2 marks Locating string in elevation – 3 marks Locating string in plan – 3 marks Dimensioning and neatness – 2 marks

7. Drawing initial positions – 4 marks
Isometric View of Slab -6 marks
Isometric View of Frustum – 10 marks
Dimensioning and neatness – 2 marks

(Initial position is optional, hence redistribute if needed. Reduce 4 marks if Isometric scale is taken)

 Drawing initial positions – 4 marks Isometric scale – 4 marks Isometric projection of prism -5 marks Isometric projection of sphere – 5 marks Dimensioning and neatness – 2 marks

(Initial position is optional, hence redistribute if needed.

- Drawing the planes and locating the station point 4 marks Locating elevation points – 2 marks Locating plan points – 2 marks Drawing the perspective view – 10 marks Dimensioning and neatness – 2 marks
- 10. Drawing the elevation 8marks
  Drawing the plan 4 marks
  Drawing the side view 4 marks
  Marking invisible edges 2 marks
  Dimensioning and neatness 2 marks

Total = 20 marks

#### SYLLABUS

General Instructions:

- First angle projection to be followed
- > Section A practice problems to be performed on A4 size sheets
- Section B classes to be conducted on CAD lab

#### Module 1

Introduction : Relevance of technical drawing in engineering field. Types of lines, Dimensioning, BIS code of practice for technical drawing.

**SECTION A** 

Orthographic projection of Points and Lines: Projection of points in different quadrants, Projection of straight lines inclined to one plane and inclined to both planes. Trace of line. Inclination of lines with reference planes True length of line inclined to both the reference planes.

#### Module 2

Orthographic projection of Solids: Projection of Simple solids such as Triangular, Rectangle, Square, Pentagonal and Hexagonal Prisms, Pyramids, Cone and Cylinder. Projection of solids in simple position including profile view. Projection of solids with axis inclined to one of the reference planes and with axis inclined to both reference planes.

#### Module 3

Sections of Solids: Sections of Prisms, Pyramids, Cone, Cylinder with axis in vertical position and cut by different section planes. True shape of the sections. Also locating the section plane when the true shape of the section is given.

Development of Surfaces: Development of surfaces of the above solids and solids cut by different section planes. Also finding the shortest distance between two points on the surface.

#### Module 4

Isometric Projection: Isometric View and Projections of Prisms, Pyramids, Cone, Cylinder, Frustum of Pyramid, Frustum of Cone, Sphere, Hemisphere and their combinations.

#### Module 5

Perspective Projection: Perspective projection of Prisms and Pyramids with axis perpendicular to the ground plane, axis perpendicular to picture plane.

Conversion of Pictorial Views: Conversion of pictorial views into orthographic views.

#### **SECTION B**

#### (To be conducted in CAD Lab)

Introduction to Computer Aided Drawing: Role of CAD in design and development of new products, Advantages of CAD. Creating two dimensional drawing with dimensions using suitable software. (Minimum 2 exercises mandatory)

Introduction to Solid Modelling: Creating 3D models of various components using suitable modelling software. (Minimum 2 exercises mandatory)

#### **Text Books**

- 1. Bhatt, N.D., Engineering Drawing, Charotar Publishing House Pvt. Ltd.
- 2. John, K.C. Engineering Graphics, Prentice Hall India Publishers.

# **Reference Books**

- 1. Anilkumar, K.N., Engineering Graphics, Adhyuth narayan Publishers
- 2. Agrawal, B. And Agrawal, C.M., Engineering Darwing, Tata McGraw Hill Publishers.
- 3. Benjamin, J., Engineering Graphics, Pentex Publishers- 3<sup>rd</sup> Edition, 2017
- 4. Duff, J.M. and Ross, W.A., Engineering Design and Visualisation, Cengage Learning.
- 5. Kulkarni, D.M., Rastogi, A.P. and Sarkar, A.K., Engineering Graphics with AutoCAD, PHI.
- 6. Luzaddff, W.J. and Duff, J.M., Fundamentals of Engineering Drawing, PHI.
- 7. Varghese, P.I., Engineering Graphics, V I P Publishers
- 8. Venugopal, K., Engineering Drawing and Graphics, New Age International Publishers.

#### **Course Contents and Lecture Schedule**

No	SECTION A	No. of Hours					
1	MODULE I						
1.1	Introduction to graphics, types of lines, Dimensioning	1					
1.2	Concept of principle planes of projection, different quadrants, locating points on different quadrants	2					
1.3	Projection of lines, inclined to one plane. Lines inclined to both planes, trapezoid method of solving problems on lines.						
1.4	Problems on lines using trapezoid method	2					
1.5	Line rotation method of solving, problems on line rotation method	2					
2	MODULE II						
2.1	Introduction of different solids, Simple position plan and elevation of solids	2					
2.2	Problems on views of solids inclined to one plane	2					
2.3	Problems on views of solids inclined to both planes	2					
2.4	Practice problems on solids inclined to both planes	2					

3	MODULE III							
3.1	Introduction to section planes. AIP and AVP. Principle of locating cutting points and finding true shape	2						
3.2	Problems on sections of different solids	2						
3.3	Problems when the true shape is given	2						
3.4	3.4 Principle of development of solids, sectioned solids							
4	MODULE IV	1						
4.1	Principle of Isometric View and Projection, Isometric Scale. Problems on simple solids	2						
4.2	Isometric problems on Frustum of solids, Sphere and Hemisphere	2						
4.3	Problems on combination of different solids	2						
5	MODULE V							
5.1	Introduction to perspective projection, different planes, station point etc. Perspective problems on pyramids	2						
5.2	Perspective problems on prisms	2						
5.3	Practice on conversion of pictorial views into orthographic views	2						
	SECTION B (To be conducted in CAD lab)							
1	Introduction to CAD and software. Familiarising features of 2D software. Practice on making 2D drawings	2						
2	Practice session on 2D drafting	2						
3	Introduction to solid modelling and software	2						
4	Practice session on 3D modelling	2						
<u>.</u>		1						

ESL 130	ELECTRICAL & ELECTRONICS WORKSHOP	CATEGORY	L	Т	Р	CREDIT	YEAR OF
		ESC	0	0	2	1	2019

**Preamble:** Electrical Workshop is intended to impart skills to plan and carry out simple electrical wiring. It is essential for the practicing engineers to identify the basic practices and safety measures in electrical wiring.

# Prerequisite: NIL

**Course Outcomes:** After the completion of the course the student will be able to

CO 1	Demonstrate safety measures against electric shocks.
CO 2	Identify the tools used for electrical wiring, electrical accessories, wires, cables, batteries
	and standard symbols
CO 3	Develop the connection diagram, identify the suitable accessories and materials necessary
	for wiring simple lighting circuits for domestic buildings
CO 4	Identify and test various electronic components
CO 5	Draw circuit schematics with EDA tools
CO 6	Assemble and test electronic circuits on boards
CO 7	Work in a team with good interpersonal skills

# Mapping of course outcomes with program outcomes

	PO 1	PO 2	PO 3	PO 4	PO 5	PO 6	PO 7	PO 8	PO 9	РО	PO	РО
				-					1.7	10	11	12
CO 1	_	-	-	-	-	3	-	2	2	-	-	1
CO 2	2		-	-		-	-	-	-	1	-	-
CO 3	2	-	-	1		1	-	1	2	2	-	2
CO 4	3	-	-	- /	-	1	-		-	-	-	2
CO 5	3	-	-	-	2		A - 1	-	3	-	-	2
CO 6	3	-	-		2	9000	1	-	-	-	-	1
CO 7	-	-	-	-		177	1	-	3	2	-	2

#### Mark distribution

Total Marks	CIE	ESE	ESE Duration(Internal)
100	100	-	1 hour

#### **Continuous Internal Evaluation Pattern:**

Attendance	: 20 marks
Class work/ Assessment /Viva-voce	: 50 marks
End semester examination (Internally by college)	: 30 marks

End Semester Examination Pattern: Written Objective Examination of one hour

Syllabus

PART 1

# ELECTRICAL

# List of Exercises / Experiments

**1.** a) Demonstrate the precautionary steps adopted in case of Electrical shocks.

b)Identify different types of cables, wires, switches, fuses, fuse carriers, MCB, ELCB and MCCB with ratings.

- 2. Wiring of simple light circuit for controlling light/ fan point (PVC conduit wiring)
- **3.** Wiring of light/fan circuit using Two way switches . (Staircase wiring)
- 4. Wiring of Fluorescent lamps and light sockets (6A) with a power circuit for controlling power device. (16A socket)
- 5. Wiring of power distribution arrangement using single phase MCB distribution board with ELCB, main switch and Energy meter.
- a)Identify different types of batteries with their specifications.b)Demonstrate the Pipe and Plate Earthing Schemes using Charts/Site Visit.

# PART II

# ELECTRONICS

# List of Exercises / Experiments (Minimum of 7 mandatory)

 Familiarization/Identification of electronic components with specification (Functionality, type, size, colour coding, package, symbol, cost etc. [Active, Passive, Electrical, Electronic, Electro-mechanical, Wires, Cables, Connectors, Fuses, Switches, Relays, Crystals, Displays, Fasteners, Heat sink etc.)

- 2. Drawing of electronic circuit diagrams using BIS/IEEE symbols and introduction to EDA tools (such as Dia or XCircuit), Interpret data sheets of discrete components and IC's, Estimation and costing.
- **3.** Familiarization/Application of testing instruments and commonly used tools. [Multimeter, Function generator, Power supply, DSO etc.] [Soldering iron, Desoldering pump, Pliers, Cutters, Wire strippers, Screw drivers, Tweezers, Crimping tool, Hot air soldering and de-soldering station etc.]
- **4.** Testing of electronic components [Resistor, Capacitor, Diode, Transistor and JFET using multimeter.]
- Inter-connection methods and soldering practice. [Bread board, Wrapping, Crimping, Soldering - types - selection of materials and safety precautions, soldering practice in connectors and general purpose PCB, Crimping.]
- **6.** Printed circuit boards (PCB) [Types, Single sided, Double sided, PTH, Processing methods, Design and fabrication of a single sided PCB for a simple circuit with manual etching (Ferric chloride) and drilling.]
- 7. Assembling of electronic circuits using SMT (Surface Mount Technology) stations.
- 8. Assembling of electronic circuit/system on general purpose PCB, test and show the functioning (Any Two circuits).
  - **1.** Fixed voltage power supply with transformer, rectifier diode, capacitor filter, zener/IC regulator.
  - 2. Square wave generation using IC 555 timer in IC base.
  - **3.** Sine wave generation using IC 741 OP-AMP in IC base.
  - 4. RC coupled amplifier with transistor BC107.

EST	PROGRAMING IN C	CATEGORY	L	т	Ρ	CREDIT	YEAR OF
102		ESC	2	1	2	4	2019

**Preamble:** The syllabus is prepared with the view of preparing the Engineering Graduates capable of writing readable C programs to solve computational problems that they may have to solve in their professional life. The course content is decided to cover the essential programming fundamentals which can be taught within the given slots in the curriculum. This course has got 2 Hours per week for practicing programming in C. A list showing 24 mandatory programming problems are given at the end. The instructor is supposed to give homework/assignments to write the listed programs in the rough record as and when the required theory part is covered in the class. The students are expected to come prepared with the required program written in the rough record for the lab classes.

#### Prerequisite: NIL

#### Course Outcomes: After the completion of the course the student will be able to

CO 1	Analyze a computational problem and develop an algorithm/flowchart to find its solution							
CO 2	Develop readable* C programs with branching and looping statements, which uses Arithmetic, Logical, Relational or Bitwise operators.							
CO 3	Write readable C programs with arrays, structure or union for storing the data to be processed							
CO 4	Divide a given computational problem into a number of modules and develop a readable multi-function C program by using recursion if required, to find the solution to the computational problem							
CO 5	Write readable C programs which use pointers for array processing and parameter passing							
CO 6	Develop readable C programs with files for reading input and storing output							
<ol> <li>Logic</li> <li>Stand</li> <li>Mean</li> </ol>	<ul> <li>readable* - readability of a program means the following:</li> <li>1. Logic used is easy to follow</li> <li>2. Standards to be followed for indentation and formatting</li> <li>3. Meaningful names are given to variables</li> <li>4. Concise comments are provided wherever needed</li> </ul>							

# Mapping of course outcomes with program outcomes

	PO1	PO2	PO3	PO4	PO5	PO6	PO7	PO8	PO9	PO10	PO11	PO12
CO1	$\bigcirc$	Ø	Ø	Ø								$\bigcirc$
CO2		Ø	Ø	Ø	Ø					$\bigcirc$		Ø
СОЗ		0	0	0	0	<u>t</u>	١.	Ś		0	<u> </u>	$\oslash$
CO4	Ø	0	0	0	0	R	R	2				$\oslash$
CO5	0	Ø			0		1					Ø
CO6	Ø	$\bigcirc$			$\bigcirc$							$\oslash$

#### Assessment Pattern

	Continuous Ass	sessment Tests	End Semester
Bloom's Category	Test 1 (Marks)	Test 2 (Marks)	Examination Marks
Remember	15	10	25
Understand	10	15	25
Apply	20	20	40
Analyse	5	5	10
Evaluate			1
Create	50)	1. J. J.	

# Mark distribution

Total Marks	CIE	ESE	ESE Duration
	Marks	Marks	
150	50	100	3 hours

#### **Continuous Internal Evaluation Pattern:**

Attendance	: 10 marks
Continuous Assessment Test 1 (for theory, for 2 hrs)	: 20 marks
Continuous Assessment Test 2 (for lab, internal examination, for 2 hrs)	: 20 marks

**Internal Examination Pattern:** There will be two parts; Part A and Part B. Part A contains 5 questions with 2 questions from each module (2.5 modules x = 5), having 3 marks for each question. Students should answer all questions. Part B also contains 5 questions with 2 questions from each module (2.5 modules x = 5), of which a student should answer any one. The questions should not have subdivisions and each one carries 7 marks.

**End Semester Examination Pattern:** There will be two parts; Part A and Part B. Part A contains 10 questions with 2 questions from each module, having 3 marks for each question. Students should answer all questions. Part B contains 2 questions from each module of which a student should answer any one. Each question can have maximum 2 sub-divisions and carry 14 marks.

#### Sample Course Level Assessment Questions

**Course Outcome 1 (CO1):** Write an algorithm to check whether largest of 3 natural numbers is prime or not. Also, draw a flowchart for solving the same problem.

**Course Outcome 2 (CO2):** Write an easy to read C program to process a set of n natural numbers and to find the largest even number and smallest odd number from the given set of numbers. The program should not use division and modulus operators.

**Course Outcome 3(CO3)**: Write an easy to read C program to process the marks obtained by n students of a class and prepare their rank list based on the sum of the marks obtained. There are 3 subjects for which examinations are conducted and the third subject is an elective where a student is allowed to take any one of the two courses offered.

**Course Outcome 4 (CO4):** Write an easy to read C program to find the value of a mathematical function f which is defined as follows. f(n) = n! / (sum of factors of n), if n is not prime and f(n) = n! / (sum of digits of n), if n is prime.

**Course Outcome 5 (CO5):** Write an easy to read C program to sort a set of n integers and to find the number of unique numbers and the number of repeated numbers in the given set of numbers. Use a function which takes an integer array of n elements, sorts the array using the Bubble Sorting Technique and returns the number of unique numbers and the number of repeated numbers in the given array.

**Course Outcome 6 (CO6):** Write an easy to read C program to process a text file and to print the Palindrome words into an output file.

#### **Model Question paper**

QP CODE:			
Reg No:			
Name :			

APJ ABDUL KALAM TECHNOLOGICAL UNIVERSITY FIRST SEMESTER B.TECH DEGREE EXAMINATION,

MONTH & YEAR

Course Code: EST 102

Course Name: Programming in C (Common to all programs)

Max.Marks:100

**Duration: 3 Hours** 

PAGES:3

#### PART A

### Answer all Questions. Each question carries 3 Marks

- 1. Write short note on processor and memory in a computer.
- 2. What are the differences between compiled and interpreted languages? Give example for each.
- 3. Write a C program to read a Natural Number through keyboard and to display the reverse of the given number. For example, if "3214567" is given as input, the output to be shown is "7654123".
- 4. Is it advisable to use *goto* statements in a C program? Justify your answer.
- 5. Explain the different ways in which you can *declare & initialize* a single dimensional array.
- 6. Write a C program to read a sentence through keyboard and to display the count of white spaces in the given sentence.
- 7. What are the advantages of using functions in a program?
- 8. With a simple example program, explain scope and life time of variables in C.
- 9. Write a function in C which takes the address of a single dimensional array (containing a finite sequence of numbers) and the number of numbers stored in the array as arguments and stores the numbers in the same array in reverse order. Use pointers to access the elements of the array.
- 10. With an example, explain the different modes of opening a file. (10x3=30)

#### Part B

#### Answer any one Question from each module. Each question carries 14 Marks

- 11. (a) Draw a flow chart to find the position of an element in a given sequence, using linear searching technique. With an example explain how the flowchart finds the position of a given element. (10)
  - (b) Write a pseudo code representing the flowchart for linear searching. (4)

12.	(a) With	the	help	of	a flow	chart,	explain	the	bubble	sort	operation.	Illustrate	with	an
	example.												(1	LO)
	(b) Write	an a	lgorit	hm	repres	enting	the flow	char	t for bub	ble s	ort.		(	4)

13. (a) Write a C program to read an English Alphabet through keyboard and display whether the given Alphabet is in upper case or lower case.
(b) Explain how one can use the builtin function in *C*, *scanf*to read values of different data types. Also explain using examples how one can use the builtin function in *C*, *printf*for text formatting.
(8)

OR

- 14. (a) With suitable examples, explain various operators in C.(10)(b) Explain how characters are stored and processed in C.(4)
- 15. (a) Write a function in C which takes a 2-Dimensional array storing a matrix of numbers and the order of the matrix (number of rows and columns) as arguments and displays the sum of the elements stored in each row.
  (6)
  (b) Write a C program to check whether a given matrix is a diagonal matrix.

OR
----

- 16. (a) Without using any builtin string processing function like strlen, strcat etc., write a program to concatenate two strings.(8)(b) Write a C program to perform bubble sort.(6)
- 17. (a) Write a function namely *myFact* in C to find the factorial of a given number. Also, write another function in C namely*nCr* which accepts two positive integer parameters *n* and *r* and returns the value of the mathematical function*C*(*n*,*r*)(n! / (r! x (n r)!)). The function *nCr* is expected to make use of the factorial function *myFact*. (10) (b) What is recursion? Give an example. (4)

# OR

18. (a) With a suitable example, explain the differences between a structure and a union in C. (6)

(b) Declare a structure namely *Student* to store the details (*roll number, name, mark\_for\_C*) of a student. Then, write a program in C to find the average mark obtained by the students in a class for the subject *Programming in C* (using the field *mark\_for\_C*). Use array of structures to store the required data (8)


19. (a) With a suitable example, explain the concept of pass by reference. (6)
(b) With a suitable example, explain how pointers can help in changing the content of a single dimensionally array passed as an argument to a function in C. (8)

#### OR

20. (a) Differentiate between sequential files and random access files? (4)

## (b) Using the prototypes explain the functionality provided by the following functions. (10)

rewind()



## Programming in C (Common to all disciplines)

#### Module 1

## **Basics of Computer Hardware and Software**

Basics of Computer Architecture: processor, Memory, Input& Output devices Application Software & System software: Compilers, interpreters, High level and low level languages Introduction to structured approach to programming, Flow chart Algorithms, Pseudo code (*bubble*)

sort, linear search - algorithms and pseudocode)

#### Module 2

## Program Basics

Basic structure of C program: Character set, Tokens, Identifiers in C, Variables and Data Types , Constants, Console IO Operations, printf and scanf

Operators and Expressions: Expressions and Arithmetic Operators, Relational and Logical Operators, Conditional operator, size of operator, Assignment operators and Bitwise Operators. Operators Precedence

Control Flow Statements: If Statement, Switch Statement, Unconditional Branching using goto statement, While Loop, Do While Loop, For Loop, Break and Continue statements. (Simple programs covering control flow)

## Module 3

## Arrays and strings

Arrays Declaration and Initialization, 1-Dimensional Array, 2-Dimensional Array String processing: In built String handling functions (strlen, strcpy, strcat and strcmp, puts, gets) Linear search program, bubble sort program, simple programs covering arrays and strings

#### Module 4

## Working with functions

Introduction to modular programming, writing functions, formal parameters, actual parameters Pass by Value, Recursion, Arrays as Function Parameters structure, union, Storage Classes, Scope and life time of variables, *simple programs using functions* 

#### Module 5

## **Pointers and Files**

Basics of Pointer: declaring pointers, accessing data though pointers, NULL pointer, array access using pointers, pass by reference effect

File Operations: open, close, read, write, append

Sequential access and random access to files: In built file handlingfunctions (*rewind()*, *fseek()*, *ftell()*, *feof()*, *fread()*, *fwrite()*), *simple programs covering pointers and files*.

## **Text Books**

- 1. Schaum Series, Gottfried B.S., Tata McGraw Hill, Programming with C
- 2. E. Balagurusamy, Mcgraw Hill, Programming in ANSI C
- 3. Asok N Kamthane, Pearson, Programming in C
- 4. Anita Goel, Pearson, Computer Fundamentals

## **Reference Books**

- 1. Anita Goel and Ajay Mittal, Pearson, Computer fundamentals and Programming in C
- 2. Brian W. Kernighan and Dennis M. Ritchie, Pearson, C Programming Language
- 3. Rajaraman V, PHI, Computer Basics and Programming in C
- 4. Yashavant P, Kanetkar, BPB Publications, Let us C

	Module 1: Basics of Computer Hardware and Software	(7 hours)
1.1	Basics of Computer Architecture: Processor, Memory, Input& Output devices	2 hours
1.2	Application Software & System software: Compilers, interpreters, High level and low level languages	2 hours
1.3	Introduction to structured approach to programming, Flow chart	1 hours
1.4	Algorithms, Pseudo code (bubble sort, linear search - algorithms and pseudocode)	2 hours
Module	2: Program Basics	(8 hours)
2.1	<b>Basic structure of C program:</b> Character set, Tokens, Identifiers in C, Variables and Data Types , Constants, Console IO Operations, printf and scanf	2 hours
2.2	<b>Operators and Expressions:</b> Expressions and Arithmetic Operators, Relational and Logical Operators, Conditional operator, sizeof operator, Assignment operators and Bitwise Operators. Operators Precedence	2 hours

## **Course Contents and Lecture Schedule**

2.3	<b>Control Flow Statements:</b> If Statement, Switch Statement, Unconditional Branching using goto statement, While Loop, Do While Loop, For Loop, Break and Continue statements. <i>(Simple programs covering control flow)</i>					
Module	e 3: Arrays and strings:	(6 hours)				
3.1	Arrays Declaration and Initialization, 1-Dimensional Array, 2-Dimensional Array	2 hours				
3.2	<b>String processing:</b> In built String handling functions( <i>strlen, strcpy, strcat and strcmp, puts, gets</i> )					
3.3	Linear search program, bubble sort program, simple programs covering arrays and strings					
Module	e 4: Working with functions	(7 hours)				
4.1	Introduction to modular programming, writing functions, formal parameters, actual parameters	2 hours				
4.2	Pass by Value, Recursion, Arrays as Function Parameters	2 hours				
4.3	structure, union, Storage Classes,Scope and life time of variables, simple programs using functions	3 hours				
Module	e 5: Pointers and Files	(7 hours)				
5.1	Basics of Pointer: declaring pointers, accessing data though pointers, NULL pointer, array access using pointers, pass by reference effect					
5.2	File Operations: open, close, read, write, append	1 hours				
5.3	Sequential access and random access to files: In built file handlingfunctions (rewind() ,fseek(), ftell(), feof(), fread(), fwrite()), simple programs covering pointers and files.					

## C PROGRAMMING LAB (Practical part of EST 102, Programming in C)

**Assessment Method**: The Academic Assessment for the Programming lab should be done internally by the College. The assessment shall be made on 50 marks and the mark is divided as follows: Practical Records/Outputs - 20 marks (internal by the College), Regular Lab Viva - 5 marks (internal by the College), Final Practical Exam – 25 marks (internal by the College).

The mark obtained out of 50 will be converted into equivalent proportion out of 20 for CIE computation.

#### LIST OF LAB EXPERIMENTS

1. Familiarization of Hardware Components of a Computer

2. Familiarization of Linux environment – How to do Programming in C with Linux

3. Familiarization of console I/O and operators in C

i) Display "Hello World"

ii) Read two numbers, add them and display theirsum

iii) Read the radius of a circle, calculate its area and display it

iv)Evaluate the arithmetic expression ((a -b / c \* d + e) \* (f +g)) and display its solution.Read the values of the variables from the user through console.

4. Read 3 integer values and find the largest amoung them.

5. Read a Natural Number and check whether the number is prime or not

6. Read a Natural Number and check whether the number is Armstrong or not

7. Read n integers, store them in an array and find their sum and average

8. Read n integers, store them in an array and search for an element in the array using an algorithm for Linear Search

**9**. Read n integers, store them in an array and sort the elements in the array using Bubble Sort algorithm

10. Read a string (word), store it in an array and check whether it is a palindrome word or not.

**11.**Read two strings (each one ending with a \$ symbol), store them in arrays and concatenate them without using library functions.

12. Read a string (ending with a \$ symbol), store it in an array and count the number of vowels, consonants and spaces in it.

**13.** Read two input each representing the distances between two points in the Euclidean space, store these in structure variables and add the two distance values.

14. Using structure, read and print data of n employees (Name, Employee Id and Salary)

**15.** Declare a union containing 5 string variables (*Name, House Name, City Name, State and Pin code*) each with a length of C\_SIZE (user defined constant). Then, read and display the address of a person using a variable of the union.

16. Find the factorial of a given Natural Number n using recursive and non recursive functions

17. Read a string (word), store it in an array and obtain its reverse by using a user defined function.

**18**. Write a menu driven program for performing matrix addition, multiplication and finding the transpose. Use functions to (i) read a matrix, (ii) find the sum of two matrices, (iii) find the product of two matrices, (i) find the transpose of a matrix and (v) display a matrix.

- **19.** Do the following using pointers
  - i) add two numbers

ii) swap two numbers using a user defined function

20. Input and Print the elements of an array using pointers

**21.** Compute sum of the elements stored in an array using pointers and user defined function.

22. Create a file and perform the following

- **iii)** Write data to the file
- iv) Read the data in a given file & display the file content on console
- v) append new data and display on console

**23**. Open a text input file and count number of characters, words and lines in it; and store the results in an output file.

HUN	PROFESSIONAL COMMUNICATION	CATEGORY	L	Т	Ρ	CREDIT
102		MNC	2	0	2	

**Preamble:** Clear, precise, and effective communication has become a *sine qua non* in today's information-driven world given its interdependencies and seamless connectivity. Any aspiring professional cannot but master the key elements of such communication. The objective of this course is to equip students with the necessary skills to listen, read, write, and speak so as to comprehend and successfully convey any idea, technical or otherwise, as well as give them the necessary polish to become persuasive communicators.

#### Prerequisite: None

Course Outcomes: After the completion of the course the student will be able to

CO 1	Develop vocabulary and language skills relevant to engineering as a profession							
CO 2	Analyze, interpret and effectively summarize a variety of textual content							
CO 3	Create effective technical presentations							
CO 4	Discuss a given technical/non-technical topic in a group setting and arrive at							
	generalizations/consensus							
CO 5	Identify drawbacks in listening patterns and apply listening techniques for specific needs							
CO 6	Create professional and technical documents that are clear and adhering to all the							
	necessary conventions							

## Mapping of course outcomes with program outcomes

$\square$	PO 1	PO 2	PO 3	PO 4	PO 5	PO 6	PO 7	PO 8	PO 9	PO	PO	РО
						-				10	11	12
CO 1					1.1	Care				3		2
CO 2					11	1.1.2				1		3
CO 3						1			1	3		
CO 4										3		1
CO 5		1				-			2	3		
CO 6	1				1	1			1	3		

#### Mark distribution

Total Marks	CIE	ESE	ESE Duration
100	50	50	2 hours

#### **Continuous Internal Evaluation**

Total N	/larks: 50		
Attend	ance		: 10 marks
Regula	r assessment	: 25 marks	
Series	test (one test o	only, should include verbal aptitude for placeme	nt and higher studies, this test
will be	conducted for	50 marks and reduced to 15)	: 15 marks
Regula	r assessment		
Project	report presen	tation and Technical presentation through PPT	: 7.5 marks
Listenii	ng Test	"他离婚师师儿" 医鸡	: 5 marks
Group	discussion/mo	ck job interview	: 7.5 marks
Resum	e submission	생활 물건 집에 다 가슴을 다 있는 것이 없다.	: 5 marks
		and the second sec	The second second
End Se	mester Examir	nation	
Total N	/larks: 50, Time	e: 2 hrs.	
Course	e Level Assessm	nent Questions	
Course	Outcome 1 (C	01):	
1.	List down the	ways in which gestures affect verbal communica	tion.
2.	Match the wo	ords and meanings	
	Ambiguous	promotion	
	Bona fide	referring to whole	
	Holistic	not clear	
	Exaltation	genuine	
3	Expand the f	ollowing Compound Nouns - a Water supply h	Object recognition c Steam

**3.** Expand the following Compound Nouns - a. Water supply. b. Object recognition. c. Steam turbine

## Course Outcome 2 (CO2)

1. Read the passage below and prepare notes:

Mathematics, rightly viewed, possesses not only truth, but supreme beauty—a beauty cold and austere, like that of sculpture, without appeal to any part of our weaker nature, without the gorgeous trappings of painting or music, yet sublimely pure, and capable of a stern perfection such as only the greatest art can show. The true spirit of delight, the exaltation, the sense of being more than man, which is the touchstone of the highest excellence, is to be found in mathematics as surely as in poetry. What is best in mathematics deserves not merely to be learnt as a task, but to be assimilated as a part of daily thought, and brought again and again before the mind with everrenewed encouragement. Real life is, to most men, a long second-best, a perpetual compromise between the ideal and the possible; but the world of pure reason knows no compromise, no practical limitations, no barrier to the creative activity embodying in splendid edifices the passionate aspiration after the perfect from which all great work springs. Remote from human passions, remote even from the pitiful facts of nature, the generations have gradually created an ordered cosmos, where pure thought can dwell as in its natural home, and where one, at least, of our nobler impulses can escape from the dreary exile of the actual world.

So little, however, have mathematicians aimed at beauty, that hardly anything in their work has had this conscious purpose. Much, owing to irrepressible instincts, which were better than avowed

beliefs, has been moulded by an unconscious taste; but much also has been spoilt by false notions of what was fitting. The characteristic excellence of mathematics is only to be found where the reasoning is rigidly logical: the rules of logic are to mathematics what those of structure are to architecture. In the most beautiful work, a chain of argument is presented in which every link is important on its own account, in which there is an air of ease and lucidity throughout, and the premises achieve more than would have been thought possible, by means which appear natural and inevitable. Literature embodies what is general in particular circumstances whose universal significance shines through their individual dress; but mathematics endeavours to present whatever is most general in its purity, without any irrelevant trappings.

How should the teaching of mathematics be conducted so as to communicate to the learner as much as possible of this high ideal? Here experience must, in a great measure, be our guide; but some maxims may result from our consideration of the ultimate purpose to be achieved.

- From "On the teaching of mathematics" Bertrand Russell
- 2. Enumerate the advantages and disadvantages of speed reading. Discuss how it can impact comprehension.

## Course Outcome 3(CO3):

- 1. What are the key elements of a successful presentation?
- 2. Elucidate the importance of non-verbal communication in making a presentation
- **3.** List out the key components in a technical presentation.

## Course Outcome 4 (CO4):

- 1. Discuss: 'In today's world, being a good listener is more important than being a good Speaker.'
- 2. Listen to a video/live group discussion on a particular topic, and prepare a brief summary of the proceedings.
- 3. List the do's and don'ts in a group discussion.

## Course Outcome 5 (CO5):

- 1. Watch a movie clip and write the subtitles for the dialogue.
- 2. What do you mean by barriers to effective listening? List ways to overcome each of these.
- **3.** What are the different types of interviews? How are listening skills particularly important in Skype/telephonic interviews?

## Course Outcome 6 (CO6):

- **1.** Explain the basic structure of a technical report.
- You have been offered an internship in a much sought-after aerospace company and are very excited about it. However, the dates clash with your series tests. Write a letter to the Manager – University Relations of the company asking them if they can change the dates to coincide with your vacation.
- 3. You work in a well-reputed aerospace company as Manager University Relations. You are in charge of offering internships. A student has sent you a letter requesting you to change the dates allotted to him since he has series exams at that time. But there are no vacancies available during the period he has requested for. Compose an e-mail informing him of this and suggest that he try to arrange the matter with his college.

#### Syllabus

#### Module 1

Use of language in communication: Significance of technical communication Vocabulary Development: technical vocabulary, vocabulary used in formal letters/emails and reports, sequence words, misspelled words, compound words, finding suitable synonyms, paraphrasing, verbal analogies. Language Development: subject-verb agreement, personal passive voice, numerical adjectives, embedded sentences, clauses, conditionals, reported speech, active/passive voice.

Technology-based communication: Effective email messages, slide presentations, editing skills using software. Modern day research and study skills: search engines, repositories, forums such as Git Hub, Stack Exchange, OSS communities (MOOC, SWAYAM, NPTEL), and Quora; Plagiarism

#### Module 2

Reading, Comprehension, and Summarizing: Reading styles, speed, valuation, critical reading, reading and comprehending shorter and longer technical articles from journals, newspapers, identifying the various transitions in a text, SQ3R method, PQRST method, speed reading. Comprehension: techniques, understanding textbooks, marking and underlining, Note-taking: recognizing non-verbal cues.

#### Module 3

Oral Presentation: Voice modulation, tone, describing a process, Presentation Skills: Oral presentation and public speaking skills, business presentations, Preparation: organizing the material, self-Introduction, introducing the topic, answering questions, individual presentation practice, presenting visuals effectively.

Debate and Group Discussions: introduction to Group Discussion (GD), differences between GD and debate; participating GD, understanding GD, brainstorming the topic, questioning and clarifying, GD strategies, activities to improve GD skills

#### Module 4

Listening and Interview Skills Listening: Active and Passive listening, listening: for general content, to fill up information, intensive listening, for specific information, to answer, and to understand. Developing effective listening skills, barriers to effective listening, listening to longer technical talks, listening to classroom lectures, talks on engineering /technology, listening to documentaries and making notes, TED talks.

Interview Skills: types of interviews, successful interviews, interview etiquette, dress code, body language, telephone/online (skype) interviews, one-to-one interview & panel interview, FAQs related to job interviews

#### Module 5

Formal writing: Technical Writing: differences between technical and literary style. Letter Writing (formal, informal and semi formal), Job applications, Minute preparation, CV preparation (differences between Bio-Data, CV and Resume), and Reports. Elements of style, Common Errors in Writing: describing a process, use of sequence words, Statements of Purpose, Instructions, Checklists.

Analytical and issue-based Essays and Report Writing: basics of report writing; Referencing Style (IEEE Format), structure of a report; types of reports, references, bibliography.

#### Lab Activities

Written: Letter writing, CV writing, Attending a meeting and Minute Preparation, Vocabulary Building

**Spoken:** Phonetics, MMFS (Multimedia Feedback System), Mirroring, Elevator Pitch, telephone etiquette, qualities of a good presentation with emphasis on body language and use of visual aids. **Listening:** Exercises based on audio materials like radio and podcasts. Listening to Song. practice and exercises.

**Reading**: Speed Reading, Reading with the help of Audio Visual Aids, Reading Comprehension Skills **Mock interview and Debate/Group Discussion:** concepts, types, Do's and don'ts- intensive practice

#### **Reference Books**

- 1. English for Engineers and Technologists (Combined edition, Vol. 1 and 2), Orient Blackswan 2010.
- Meenakshi Raman and Sangeetha Sharma, "Technical Communication: Principles and Practice", 2nd Edition, Oxford University Press, 2011
- 3. Stephen E. Lucas, "The Art of Public Speaking", 10<sup>th</sup> Edition; McGraw Hill Education, 2012.
- 4. Ashraf Rizvi, "Effective Technical Communication", 2<sup>nd</sup> Edition, McGraw Hill Education, 2017.
- 5. William Strunk Jr. & E.B. White, "The Elements of Style", 4<sup>th</sup> Edition, Pearson, 1999.
- 6. David F. Beer and David McMurrey, Guide to writing as an Engineer, John Willey. New York, 2004.
- 7. Goodheart-Willcox, "Professional Communication", First Edition, 2017.
- Training in Interpersonal Skills: Tips for Managing People at Work, Pearson Education, India, 6 edition, 2015.
- 9. The Ace of Soft Skills: Attitude, Communication and Etiquette for Success, Pearson Education; 1 edition, 2013.
- 10. Anand Ganguly, "Success in Interview", RPH, 5th Edition, 2016.
- 11. Raman Sharma, "Technical Communications", Oxford Publication, London, 2004.

PHL	ENGINEERING	CATEGORY	L	Т	Р	CREDIT	YEAR OF
120	PHYSICS LAB						INTRODUCTION
		BSC	0	0	2	1	2019

**Preamble:** The aim of this course is to make the students gain practical knowledge to co-relate with the theoretical studies and to develop practical applications of engineering materials and use the principle in the right way to implement the modern technology.

Prerequisite: Higher secondary level Physics

Course Outcomes: After the completion of the course the student will be able to

CO 1	Develop analytical/experimental skills and impart prerequisite hands on experience for engineering laboratories
CO 2	Understand the need for precise measurement practices for data recording
CO 3	Understand the principle, concept, working and applications of relevant technologies and comparison of results with theoretical calculations
CO 4	Analyze the techniques and skills associated with modern scientific tools such as lasers and fiber optics
CO 5	Develop basic communication skills through working in groups in performing the laboratory experiments and by interpreting the results

## Mapping of course outcomes with program outcomes

$\square$	PO 1	PO 2	PO 3	PO 4	PO 5	PO 6	PO 7	PO 8	PO 9	PO 10	PO 11	PO 12
CO 1	3				3	1.116		1	2			1
CO 2	3				3			1	2			1
CO 3	3				3			1	2			1
CO 4	3				3			1	2			1
CO 5	3				3	2014	1	1	2			1

Mark distribution

Total Marks	CIE	ESE	ESE
	Marks	Marks	Duration(Internal)
100	100	-	1 hour

#### **Continuous Internal Evaluation Pattern:**

Attendance	: 20 marks
Class work/ Assessment /Viva-voce	: 50 marks
End semester examination (Internally by college)	: 30 marks

#### End Semester Examination Pattern: Written Objective Examination of one hour

#### SYLLABUS

#### LIST OF EXPERIMENTS

#### (Minimum 8 experiments should be completed)

- 1. CRO-Measurement of frequency and amplitude of wave forms
- 2. Measurement of strain using strain gauge and wheatstone bridge
- 3. LCR Circuit Forced and damped harmonic oscillations
- 4. Melde's string apparatus- Measurement of frequency in the transverse and longitudinal mode
- 5. Wave length measurement of a monochromatic source of light using Newton's Rings method.
- 6. Determination of diameter of a thin wire or thickness of a thin strip of paper using air wedge method.
- 7. To measure the wavelength using a millimeter scale as a grating.
- 8. Measurement of wavelength of a source of light using grating.
- 9. Determination of dispersive power and resolving power of a plane transmission grating

10.Determination of the particle size of lycopodium powder

- 11. Determination of the wavelength of He-Ne laser or any standard laser using diffraction grating
- 12. Calculate the numerical aperture and study the losses that occur in optical fiber cable.
- 13.I-V characteristics of solar cell.
- 14.LED Characteristics.

15.Ultrasonic Diffractometer- Wavelength and velocity measurement of ultrasonic waves in a liquid **16.**Deflection magnetometer-Moment of a magnet- Tan A position.

### **Reference books**

- 1. S.L.Gupta and Dr.V.Kumar, "Practical physics with viva voice", Pragati PrakashanPublishers, Revised Edition, 2009
- 2. M.N.Avadhanulu, A.A.Dani and Pokely P.M, "Experiments in Engineering Physics", S.Chand&Co,2008
- 3. S. K. Gupta, "Engineering physics practicals", Krishna Prakashan Pvt. Ltd., 2014
- 4. P. R. Sasikumar "Practical Physics", PHI Ltd., 2011.

ESL 130	ELECTRICAL & ELECTRONICS WORKSHOP	CATEGORY	L	Т	Р	CREDIT	YEAR OF
		ESC	0	0	2	1	2019

**Preamble:** Electrical Workshop is intended to impart skills to plan and carry out simple electrical wiring. It is essential for the practicing engineers to identify the basic practices and safety measures in electrical wiring.

## Prerequisite: NIL

**Course Outcomes:** After the completion of the course the student will be able to

CO 1	Demonstrate safety measures against electric shocks.
CO 2	Identify the tools used for electrical wiring, electrical accessories, wires, cables, batteries
	and standard symbols
CO 3	Develop the connection diagram, identify the suitable accessories and materials necessary
	for wiring simple lighting circuits for domestic buildings
CO 4	Identify and test various electronic components
CO 5	Draw circuit schematics with EDA tools
CO 6	Assemble and test electronic circuits on boards
CO 7	Work in a team with good interpersonal skills

## Mapping of course outcomes with program outcomes

	PO 1	PO 2	PO 3	PO 4	PO 5	PO 6	PO 7	PO 8	PO 9	РО	PO	РО
				1.00					1.7	10	11	12
CO 1	-	-		-	-	3	-	5	2	-	-	1
CO 2	2		-	-		-	-	-	-	1	-	-
CO 3	2	-	-	1		1	-	1	2	2	-	2
CO 4	3	-	-	-	-	1	-		-	-	-	2
CO 5	3	-	-	-	2		-	-	3	-	-	2
CO 6	3	-	-		2	500%	1	-	-	-	-	1
CO 7	-	-	-	-		177		-	3	2	-	2

## Mark distribution

Total Marks	CIE	ESE	ESE Duration(Internal)
100	100	-	1 hour

#### **Continuous Internal Evaluation Pattern:**

Attendance	: 20 marks
Class work/ Assessment /Viva-voce	: 50 marks
End semester examination (Internally by college)	: 30 marks

End Semester Examination Pattern: Written Objective Examination of one hour

Syllabus

PART 1

# ELECTRICAL

## List of Exercises / Experiments

**1.** a) Demonstrate the precautionary steps adopted in case of Electrical shocks.

b)Identify different types of cables, wires, switches, fuses, fuse carriers, MCB, ELCB and MCCB with ratings.

- 2. Wiring of simple light circuit for controlling light/ fan point (PVC conduit wiring)
- **3.** Wiring of light/fan circuit using Two way switches . (Staircase wiring)
- 4. Wiring of Fluorescent lamps and light sockets (6A) with a power circuit for controlling power device. (16A socket)
- 5. Wiring of power distribution arrangement using single phase MCB distribution board with ELCB, main switch and Energy meter.
- a)Identify different types of batteries with their specifications.b)Demonstrate the Pipe and Plate Earthing Schemes using Charts/Site Visit.

## PART II

## ELECTRONICS

## List of Exercises / Experiments (Minimum of 7 mandatory)

 Familiarization/Identification of electronic components with specification (Functionality, type, size, colour coding, package, symbol, cost etc. [Active, Passive, Electrical, Electronic, Electro-mechanical, Wires, Cables, Connectors, Fuses, Switches, Relays, Crystals, Displays, Fasteners, Heat sink etc.)

- 2. Drawing of electronic circuit diagrams using BIS/IEEE symbols and introduction to EDA tools (such as Dia or XCircuit), Interpret data sheets of discrete components and IC's, Estimation and costing.
- **3.** Familiarization/Application of testing instruments and commonly used tools. [Multimeter, Function generator, Power supply, DSO etc.] [Soldering iron, Desoldering pump, Pliers, Cutters, Wire strippers, Screw drivers, Tweezers, Crimping tool, Hot air soldering and de-soldering station etc.]
- **4.** Testing of electronic components [Resistor, Capacitor, Diode, Transistor and JFET using multimeter.]
- Inter-connection methods and soldering practice. [Bread board, Wrapping, Crimping, Soldering - types - selection of materials and safety precautions, soldering practice in connectors and general purpose PCB, Crimping.]
- **6.** Printed circuit boards (PCB) [Types, Single sided, Double sided, PTH, Processing methods, Design and fabrication of a single sided PCB for a simple circuit with manual etching (Ferric chloride) and drilling.]
- 7. Assembling of electronic circuits using SMT (Surface Mount Technology) stations.
- 8. Assembling of electronic circuit/system on general purpose PCB, test and show the functioning (Any Two circuits).
  - **1.** Fixed voltage power supply with transformer, rectifier diode, capacitor filter, zener/IC regulator.
  - 2. Square wave generation using IC 555 timer in IC base.
  - **3.** Sine wave generation using IC 741 OP-AMP in IC base.
  - 4. RC coupled amplifier with transistor BC107.