MAT	VECTOR	CALCULUS,	CATEGORY	L	Т	Р	CREDIT	Year	of
102	DIFFERENTIAL	EQUATIONS AND						Introduction	
	TRANSFORMS		BSC	3	1	0	4	2019	

Preamble: This course introduces the concepts and applications of differentiation and integration of vector valued functions, differential equations, Laplace and Fourier Transforms. The objective of this course is to familiarize the prospective engineers with some advanced concepts and methods in Mathematics which include the Calculus of vector valued functions, ordinary differential equations and basic transforms such as Laplace and Fourier Transforms which are invaluable for any engineer's mathematical tool box. The topics treated in this course have applications in all branches of engineering.

Prerequisite: Calculus of single and multi variable functions.

Course Outcomes: After the completion of the course the student will be able to

CO 1	Compute the derivatives and line integrals of vector functions and learn their applications
CO 2	Evaluate surface and volume integrals and learn their inter-relations and applications.
CO 3	Solve homogeneous and non-homogeneous linear differential equation with constant
	coefficients
CO 4	Compute Laplace transform and apply them to solve ODEs arising in engineering
CO 5	Determine the Fourier transforms of functions and apply them to solve problems arising in
	engineering

Mapping of course outcomes with program outcomes

	DO 1	РО	PO 3	DO 4	DO E	DO 6	DO 7	DO	DO 0	DO 10	DO 11	DO 13
	PO 1	PU	PU 3	PO 4	PO 5	PO 6	PO 7	PO	PO 9	PO 10	PO 11	PO 12
		2						8				
CO 1	3	3	3	3	2	1			1	2		2
CO 2	3	3	3	3	2	1			1	2		2
CO 3	3	3	3	3	2	1			1	2		2
CO 4	3	3	3	3	2	1			1	2		2
CO 5	3	3	3	3	2	1	1		1	2		2

Assessment Pattern

Bloom's Category	Continuous	<mark>Ass</mark> ess <mark>ment Test</mark> s	End Semester	Examination
	Test 1	Test 2	(Marks)	
	(Marks	(Marks)		
Remember	10	10	20	
Understand	20	20	40	
Apply	20	20	40	
Analyse				
Evaluate				

Create			
--------	--	--	--

Mark distribution

Total Marks	CIE (Marks)	ESE (Marks)	ESE Duration
150	50	100	3 hours

Continuous Internal Evaluation Pattern:

Attendance : 10 marks
Continuous Assessment Test (2 numbers) : 25 marks
Assignment/Quiz/Course project : 15 marks

Assignments: Assignment should include specific problems highlighting the applications of the methods introduced in this course in science and engineering.

End Semester Examination Pattern: There will be two parts; Part A and Part B. Part A contain 10 questions with 2 questions from each module, having 3 marks for each question. Students should answer all questions. Part B contains 2 questions from each module of which student should answer any one. Each question can have maximum 2 sub-divisions and carry 14 marks.

Course Level Assessment Questions

Course Outcome 1 (CO1): Compute the derivatives and line integrals of vector functions and learn their applications

- 1. How would you calculate the speed, velocity and acceleration at any instant of a particle moving in space whose position vector at time t is r(t)?
- 2. Find the work done by the force field $F = (e^x y^3)\mathbf{i} + (\cos y + x^3)$ on a particle that travels once around the unit circle centred at origin having radius 1.
- 3. When do you say that a vector field is conservative? What are the implications if a vector field is conservative?

Course Outcome 2 (CO2): Evaluate surface and volume integrals and learn their inter-relations and applications

- 1. Write any one application each of line integral, double integral and surface integral.
- 2. Use the divergence theorem to find the outward flux of the vector field $F(x, y, z) = z \mathbf{k}$ across the

$$x^2 + y^2 + z^2 = a^2$$

3. State Greens theorem. Use Green's theorem to express the area of a plane region bounded by a curve as a line integral.

Course Outcome 3 (CO3): Solve homogeneous and non-homogeneous linear differential equation with constant coefficients

- 1. If $y_1(x)$ and $y_2(x)$ are solutions of y'' + py' + qy = 0, where p, q are constants, show that $y_1(x) + y_2(x)$ is also a solution.
- 2. Solve the differential equation $y'' + y = 0.001x^2$ using method of undetermined coefficient.
- 3. Solve the differential equation of $y''' 3y'' + 3y' y = e^x x 1$.

Course Outcome 4 (CO4): Compute Laplace transform and apply them to solve ODEs arising in engineering

- 1. What is the inverse Laplace Transformof (s) = $\frac{3s-137}{s^2+2s+4}$?
- 2. Find Laplace Transform of Unit step function.
- 3. Solve the differential equation of $y'' + 9y = \delta\left(t \frac{\pi}{2}\right)$? Given y(0) = 2, y'(0) = 0

Course Outcome 5(CO5): Determine the Fourier transforms of functions and apply them to solve problems arising in engineering

- 1. Find the Fourier integral representation of function defined by $f(x) = e^{-x}$ for x > 0 and f(x) = 0 for x < 0.
- 2. What are the conditions for the existence of Fourier Transform of a function f(x)?
- 3. Find the Fourier transform of f(x) = 1 for |x| < 1 and f(x) = 0 otherwise.

Model Question paper

QP CODE:	PAGES:3
Reg No:	
Name :	

APJ ABDUL KALAM TECHNOLOGICAL UNIVERSITY FIRST SEMESTER B.TECH DEGREE EXAMINATION,
MONTH & YEAR

Course Code: MAT 102

Max. Marks: 100 Duration: 3 Hours

VECTOR CALCULUS, DIFFERENTIAL EQUATIONS AND TRANSFORMS

(2019-Scheme)

(Common to all branches)

PART A

(Answer all questions. Each question carries 3 marks)

- 1. Is the vector \mathbf{r} where $\mathbf{r} = x\mathbf{i} + y\mathbf{j} + z\mathbf{k}$ conservative. Justify your answer.
- 2. State Greens theorem including all the required hypotheses
- 3. What is the outward flux of F(x, y, z) = xi + yj + zk across any unit cube.
- 4. What is the relationship between Green's theorem and Stokes theorem?
- 5. Solve y'' + 4y' + 2.5y = 0
- 6. Does the function $y = C_1 \cos x + C_2 \sin x$ form a solution of y'' + y = 0?. Is it the general solution? Justify your answer.
- 7. Find the Laplace transform of $e^{-t} \sinh 4t$
- 8. Find the Laplace inverse transform of $\frac{1}{s(s^2+\omega^2)}$.
- 9. Given the Fourier transform $\frac{1}{\sqrt{2}}e^{-\frac{\omega^2}{4}}$ of $f(x)=e^{-x^2}$, find the Fourier transform of xe^{-x^2}
- 10. State the convolution theorem for Fourier transform

PART B

(Answer one full question from each module. Each full question carries 14 marks)

MODULE 1

- 11a) Prove that the force field $\mathbf{F} = e^{y}\mathbf{i} + xe^{y}\mathbf{j}$ is conservative in the entire xy-plane
 - b) Use Greens theorem to find the area enclosed by the ellipse $\frac{x^2}{a^2} + \frac{y^2}{b^2} = 1$
- 12 a) Find the divergence of the vector field $\mathbf{F} = \frac{c}{(x^2+y^2+z^2)^{3/2}}(x\mathbf{i}+y\mathbf{j}+z\mathbf{k})$
 - b) Find the work done by the force field F(x, y, z) = xyi + yzj + xzk along C where

C is the curve
$$\mathbf{r}(t) = t\mathbf{i} + t^2\mathbf{j} + t^3\mathbf{k}$$

MODULE II

13 a) Use divergence theorem to find the outward flux of the vector field

$$F = 2xi + 3yj + z^3k$$
 acrossthe unit cube bounded by or $x = 0$, $y = 0, z = 0, x = 1, y = 1, z = 1$

- b) Find the circulation of $\mathbf{F} = (x-z)\mathbf{i} + (y-x)\mathbf{j} + (z-xy)\mathbf{k}$ using Stokes theorem around the triangle with vertices A(1,0,0), B(0,2,0) and C(0,0,1)
- 14 a) Use divergence theorem to find the volume of the cylindrical solid bounded by $x^2+4x+y^2=7$, z=-1, z=4, given the vector field ${\bf F}=xi+yj+zk$ across surfaceof the cylinder
 - **b)** Use Stokes theorem to evaluate $\int_{C} \mathbf{F} \cdot d\mathbf{r}$ where $\mathbf{F} = x^{2}\mathbf{i} + 3x\mathbf{j} y^{3}\mathbf{k}$ where Cis

the circle $x^2+y^2=1$ in the xy- plane with counterclockwise orientation looking down the positive z-axis

MODULE III

15 a) Solve
$$y'' + 4y' + 4y = x^2 + e^{-x} \cos x$$

b) Solve
$$y''' - 3y'' + 3y' - y = e^x - x - 1$$

16 a) Solve
$$y''' + 3y'' + 3y' + y = 30e^{-x}$$
 given $y(0) = 3, y'(0) = -3$, $y''(0) = -47$

b) Using method of variation of parameters, solve $y'' + y = \sec x$

MODULE IV

- 17 a) Find the inverse Laplace transform of $F(s) = \frac{2(e^{-s} e^{-3s})}{s^2 4}$
- b) Solve the differential equation $y''+16y=4\delta(t-3\pi);\ y(0)=2,y'(0)=0$ using Laplace transform
- 18 a) Solve y'' + 3y' + 2y = f(t) where f(t) = 1 for 0 < t < 1 and f(t) = 1 for t > 1 using Laplace transform
 - b) Apply convolution theorem to find the Laplace inverse transform of $\frac{1}{s^2(s^2+\omega^2)}$

MODULE V

19 a) Find the Fourier cosine integral representation for $f(x) = e^{-kx}$ for x > 0 and

k>0 and hence evaluate $\int_0^\infty \frac{\cos wx}{k^2+w^2}$ the function

- b) Does the Fourier sine transform $f(x) = x^{-1} \sin x$ for $0 < x < \infty$ exist? Justify your answer
- 20 a) Find the Fourier transform of f(x) = |x| for |x| < 1 and f(x) = 0 otherwise
 - b) Find the Fourier cosine transform of $f(x) = e^{-ax}$ for a > 0

Syllabus

Module 1 (Calculus of vector functions)

(Text 1: Relevant topics from sections 12.1, 12.2, 12.6, 13.6, 15.1, 15.2, 15.3)

Vector valued function of single variable, derivative of vector function and geometrical interpretation, motion along a curve-velocity, speed and acceleration. Concept of scalar and vector fields, Gradient and its properties, directional derivative, divergence and curl, Line integrals of vector fields, work as line integral, Conservative vector fields, independence of path and potential function(results without proof).

Module 2 (Vector integral theorems)

(Text 1: Relevant topics from sections 15.4, 15.5, 15.6, 15.7, 15.8)

Green's theorem (for simply connected domains, without proof) and applications to evaluating line integrals and finding areas. Surface integrals over surfaces of the form z = g(x, y), y = g(x, z) or x = g(y, z), Flux integrals over surfaces of the form z = g(x, y), y = g(x, z) or x = g(y, z), divergence theorem (without proof) and its applications to finding flux integrals, Stokes' theorem (without proof) and its applications to finding line integrals of vector fields and work done.

Module-3 (Ordinary differential equations)

(Text 2: Relevant topics from sections 2.1, 2.2, 2.5, 2.6, 2.7, 2.10, 3.1, 3.2, 3.3)

Homogenous linear differential equation of second order, superposition principle, general solution, homogenous linear ODEs with constant coefficients-general solution. Solution of Euler-Cauchy equations (second order only). Existence and uniqueness (without proof). Non homogenous linear ODEs-general solution, solution by the method of undetermined coefficients (for the right hand side of the form x^n , e^{kx} , sinax, cosax, $e^{kx}sinaxe^{kx}cosax$ and their linear combinations), methods of variation of parameters. Solution of higher order equations-homogeneous and non-homogeneous with constant coefficient using method of undetermined coefficient.

Module- 4 (Laplace transforms)

(Text 2: Relevant topics from sections 6.1,6.2,6.3,6.4,6.5)

Laplace Transform and its inverse ,Existence theorem (without proof) , linearity,Laplace transform of basic functions, first shifting theorem, Laplace transform of derivatives and integrals, solution of differential equations using Laplace transform, Unit step function, Second shifting theorems. Dirac delta function and its Laplace transform, Solution of ordinary differential equation involving unit step function and Dirac delta functions. Convolution theorem(without proof)and its application to finding inverse Laplace transform of products of functions.

Module-5 (Fourier Tranforms)

(Text 2: Relevant topics from sections 11.7,11.8, 11.9)

Fourier integral representation, Fourier sine and cosine integrals. Fourier sine and cosine transforms, inverse sine and cosine transform. Fourier transform and inverse Fourier transform, basic properties. The Fourier transform of derivatives. Convolution theorem (without proof)

Text Books

- 1. H. Anton, I. Biven S.Davis, "Calculus", Wiley, 10th edition, 2015.
- 2. Erwin Kreyszig, "Advanced Engineering Mathematics", Wiley, 10th edition, 2015.

Reference Books

- 1. J. Stewart, Essential Calculus, Cengage, 2nd edition, 2017
- 2. G.B. Thomas and R.L. Finney, Calculus and Analytic geometry, 9 th Edition, Pearson, Reprint, 2002.
- 3. Peter O Neil, Advanced Engineering Mathematics, 7th Edition, Thomson, 2007.
- 4. Louis C Barret, C Ray Wylie, "Advanced Engineering Mathematics", Tata McGraw Hill, 6th edition, 2003.
- 5. VeerarajanT."Engineering Mathematics for first year", Tata McGraw Hill, 2008.
- 6. B.S. Grewal, Higher Engineering Mathematics, Khanna Publishers, 36th edition, 2010.
- 7. Srimanta Pal, Subodh C. Bhunia, "Engineering Mathematics", Oxford University Press, 2015.
- 8. Ronald N. Bracewell, "The Fourier Transform and its Applications", McGraw Hill International Editions, 2000.

Course Contents and Lecture Schedule

No	Topic	No. of Lectures
1	Calculus of vector functions (9 hours)	<u> </u>
1.1	Vector valued function of a scalar variable - derivative of vector valued function of scalar variable t-geometrical meaning	2
1.2	Motion along a curve-speed, velocity, acceleration	1
1.3	Gradient and its properties, directional derivative, divergent and curl	3
1.4	Line integrals with respect to arc length, line integrals of vector fields. Work done as line integral	2
1.5	Conservative vector field, independence of path, potential function	1

2	Vector integral theorems(9 hours)	
2.1	Green's theorem and it's applications	2
2.2	Surface integrals , flux integral and their evaluation	3
2.3	Divergence theorem and applications	2
2.4	Stokes theorem and applications	2
3	Ordinary Differential Equations (9 hours)	71
3.1	Homogenous linear equation of second order, Superposition principle, general solution	1
3.2	Homogenous linear ODEs of second order with constant coefficients	2
3.3	Second order Euler-Cauchy equation	1
3.4	Non homogenous linear differential equations of second order with constant coefficient-solution by undetermined coefficients, variation of parameters.	3
3.5	Higher order equations with constant coefficients	2
4	Laplace Transform (10 hours)	
4.1	Laplace Transform , inverse Transform, Linearity, First shifting theorem, transform of basic functions	2
4.2	Transform of derivatives and integrals	1
4.3	Solution of Differential equations, Initial value problems by Laplace transform method.	2
4.4	Unit step function Second shifting theorem	2
4.5	Dirac Delta function and solution of ODE involving Dirac delta function	2
4.6	Convolution and related problems.	1
5	Fourier Transform (8 hours)	
5.1	Fourier integral representation	1
5.2	Fourier Cosine and Sine integrals and transforms	2
5.3	Complex Fourier integral representation, Fourier transform and its inverse transforms, basic properties	3
5.4	Fourier transform of derivatives, Convolution theorem	2



EST	BASICS OF CIVIL & MECHANICAL	CATEGORY	L	Т	Р	CREDIT	YEAR OF
120	ENGINEERING						INTRODUCTION
		ESC	4	0	0	4	2019

Preamble:

Objective of this course is to provide an insight and inculcate the essentials of Civil Engineering discipline to the students of all branches of Engineering and to provide the students an illustration of the significance of the Civil Engineering Profession in satisfying the societal needs.

To introduce the students to the basic principles of mechanical engineering

Prerequisite: NIL

Course Outcomes: After completion of the course, the student will be able to

CO 1	Recall the role of civil engineer in society and to relate the various disciplines of Civil Engineering.
CO 2	Explain different types of buildings, building components, building materials and building construction
CO 3	Describe the importance, objectives and principles of surveying.
CO 4	Summarise the basic infrastructure services MEP, HVAC, elevators, escalators and ramps
CO 5	Discuss the Materials, energy systems, water management and environment for green buildings.
CO 6	Analyse thermodynamic cycles and calculate its efficiency
CO 7	Illustrate the working and features of IC Engines
CO 8	Explain the basic principles of Refrigeration and Air Conditioning
CO 9	Describe the working of hydraulic machines
CO 10	Explain the working of power transmission elements
CO 11	Describe the basic manufacturing, metal joining and machining processes

Mapping of course outcomes with program outcomes

	PO 1	PO 2	PO 3	PO 4	PO 5	PO 6	PO 7	PO 8	PO 9	РО	РО	РО
										10	11	12
CO1	3	-	-	-	-	3	2	2	-	-	-	-
CO2	3	2	-	1	3	-	-	3	-	-	-	-
CO3	3	2	-	-	3	-	-	-	2	-	-	-

CO4	3	2	-	-	3	-	-	-	2	-	-	-
CO5	3	2	-	-	3	2	3	-	2	-	-	-
CO6	3	2										
CO7	3	1										
CO8	3	1										
CO9	3	2	11.	48		-Jil		GA.		NA.		
CO10	3	1				31	rFV	= 11	7			
CO11	3						(-1)					

Assessment Pattern

	Bas	sic Civil Engine	ering Basic Mechanical Engineering					
Bloom's Category	Continuous Assessment		End Semester Examination	Continu Assessn		End Semester Examination (marks)		
	Test 1	Test 2	(marks)	Test 1	Test 2			
	marks	marks		marks	marks			
Remember	5	5	10	7.5	7.5	15		
Understand	20	20	40	12.5	12.5	25		
Apply				5	5	10		
Analyse								
Evaluate								
Create								

Mark distribution

Total Marks	CIE (Marks)	ESE (Marks)	ESE Duration
150	50	100	3 hours

Continuous Internal Evaluation Pattern:

Attendance : 10 marks
Continuous Assessment Test (2 numbers) : 25 marks
Assignment/Quiz/Course project : 15 marks

End Semester Examination Pattern:

There will be two parts; Part I – Basic Civil Engineering and Part II – Basic Mechanical Engineering. Part I and PART II carries 50 marks each. For the end semester examination, part I contain 2 parts -

Part A and Part B. Part A contain 5 questions carrying 4 marks each (not exceeding 2 questions from each module). Part B contains 2 questions from each module out of which one to be answered. Each question carries 10 mark and can have maximum 2 sub-divisions. The pattern for end semester examination for part II is same as that of part I. However, student should answer both part I and part 2 in separate answer booklets.

Course Level Assessment Questions:

Course Outcome CO1: To recall the role of civil engineer in society and to relate the various disciplines of Civil Engineering.

1.Explain relevance of Civil engineering in the overall infrastructural development of the country. Course outcome 2 (CO2) (One question from each module and not more than two)

Explain different types of buildings, building components, building materials and building construction

1. Discuss the difference between plinth area and carpet area.

Course outcome 3 (CO3) (One question from each module and not more than two)

Describe the importance, objectives and principles of surveying.

1. Explain the importance of surveying in Civil Engineering

Course outcome 4 (CO4) (One guestion from each module and not more than two)

Summarise the basic infrastructure services MEP, HVAC, elevators, escalators and ramps

1. Explain the civil engineering aspects of elevators, escalators and ramps in buildings

Course outcome 5 (CO5) (One question from each module and not more than two)

Discuss the Materials, energy systems, water management and environment for green buildings.

1. Discuss the relevance of Green building in society

Section II _Answer any 1 full question from each module. Each full question carries 10 marks

Course Outcome 1 (CO1) (Two full question from each module and each question can have maximum 2 sub-divisions)

To recall the role of civil engineer in society and to relate the various disciplines of Civil Engineering CO Questions

- 1. a List out the types of building as per occupancy. Explain any two, each in about five sentences.
 - **b.** Discuss the components of a building with a neat figure.
- **2. a.**What are the major disciplines of civil engineering and explain their role in the infrastructural framework.

b. Explain the role of NBC, KBR & CRZ norms in building rules and regulations prevailing in our country.

Course Outcome 2 (CO2) & Course Outcome 3 (CO3) (Two full question from each module and each question can have maximum 2 sub-divisions)

Explain different types of buildings, building components, building materials and building construction & Describe the importance, objectives and principles of surveying.

CO Questions

- 1. a. What are the different kinds of cement available and what is their use.
 - **b.** List the properties of good building bricks. Explain any five.
- 2. a. List and explain any five modern construction materials used for construction.
 - **b.** Explain the objectives and principles of surveying

Course outcome 4 (CO4) & Course outcome 5 (CO5) (Two full question from each module and each question can have maximum 2 sub-divisions)

Summarise the basic infrastructure services MEP, HVAC, elevators, escalators and ramps & Discuss the Materials, energy systems, water management and environment for green buildings.

CO Questions

- 1. a. Draw the elevation and plan of one brick thick wall with English bond
 - b. Explain the energy systems and water management in Green buildings
- 2. a. Draw neat sketch of the following foundations: (i) Isolated stepped footing; (ii) Cantilever footing; and (iii) Continuous footing.
 - b. Discuss the civil engineering aspect of MEP and HVAC in a commercial building

Course Outcome 6 (CO6):

- 1. In an air standard Otto cycle the compression ratio is 7 and compression begins at 35°C, 0.1 MPa. The maximum temperature of the cycle is 1100°C. Find
- i) Heat supplied per kg of air,
- ii) Work done per kg of air,
- iii) Cycle efficiency
 - Take Cp = 1.005 kJ/kgK and Cv=0.718 kJ/kgK
- 2. A Carnot cycle works with adiabatic compression ratio of 5 and isothermal expansion ratio of 2. The volume of air at the beginning of isothermal expansion is 0.3 m³. If the maximum temperature and pressure is limited to 550K and 21 bar, determine the minimum temperature in the cycle and efficiency of the cycle.
- 3. In an ideal diesel cycle, the temperature at the beginning and end of compression is 65°C and 620°C respectively. The temperature at the beginning and end of the expansion is 1850°C and 850°C. Determine the ideal efficiency of the cycle.

4. Explain the concepts of CRDI and MPFI in IC Engines.

Course Outcome 7 (CO7)

- 1. With the help of a neat sketch explain the working of a 4 stroke SI engine
- 2. Compare the working of 2 stroke and 4 stroke IC engines
- 3. Explain the classification of IC Engines.

Course Outcome 8(CO8):

- 1. Explain the working of vapour compression refrigeration system.
- 2. With the help of suitable sketch explain the working of a split air conditioner.
- 3. Define: COP, specific humidity, relative humidity and dew point temperature.

Course Outcome 9 (CO9):

- 1. Explain the working of a single stage centrifugal pump with sketches.
- 2. With the help of a neat sketch, explain the working of a reciprocating pump.
- 3. A turbine is to operate under a head of 25 m at 200 rpm. The discharge is 9 m³/s. If the overall efficiency of the turbine is 90%. Determine the power developed by the turbine.

Course Outcome 10 (CO10):

- 1. Explain the working of belt drive and gear drive with the help of neat sketches
- 2. Explain a single plate clutch.
- 3. Sketch different types of gear trains and explain.

Course Outcome 11 (CO11):

- 1. Describe the operations which can be performed using drilling machine.
- 2. Explain the functions of runners and risers used in casting.
- 3. With a neat sketch, explain the working and parts of a lathe.

Model Question Paper

QP CODE: EST120		page:3
• ••••		Pagers
Reg No:	1000	
Name:		

APJ ABDUL KALAM TECHNOLOGICAL UNIVERSITY FIRST SEMESTER B.TECH DEGREE EXAMINATION, MONTH & YEAR

Course Code: EST 120

Course Name: BASICS OF CIVIL AND MECHANICAL ENGINEERING

Max. Marks: 100 Duration: 3 hours

PART I: BASIC CIVIL ENGINEERING

PART A

(Answer all questions. Each question carries 4 marks)

1.	Explain relevance of Civil engineering in the overall infrastructural development country.	f the
2. 3. 4.	Discuss the difference between plinth area and carpet area. Explain different types of steel with their properties. What are the different kinds of cement available and what is their use?	
5.	Define bearing capacity of soil.	= 20)
	Part B	20,
	Answer one full question from each module.	
	MODULE I	
6a.	List out the types of building as per occupancy. Explain any two, each in abou sentences.	t five (5)
b.	Discuss the components of a building with a neat figure.	(5)
_	OR	
7a.	What are the major disciplines of civil engineering and explain their role in infrastructural framework.) the (5)
b.	Explain the role of NBC, KBR & CRZ norms in building rules and regulations prevailing	
	country.	(5)
	MODULE II	
8a.	What are the different kinds of cement available and what is their use.	(5)
b.	List the properties of good building bricks. Explain any five. OR	(5)
9a.	List and explain any five modern construction materials used for construction.	(5)
b.	Explain the objectives and principles of surveying	(5)
	MODULE III	
10a.	Draw the elevation and plan of one brick thick wall with English bond	(5)
b.	Explain the energy systems and water management in Green buildings OR	(5)
11a.	Draw neat sketch of the following foundations: (i) Isolated stepped footing; (ii) Cantilever footing; and (iii) Continuous footing.	(5)
b.	Discuss the civil engineering aspect of MEP and HVAC in a commercial building	(5)

 $[10 \times 3 = 30]$

PART II: BASIC MECHANICAL ENGINEERING

PART A

Answer all questions. Each question carries 4 marks

1. 2.	Sketch the P-v and T-s diagram of a Carnot cycle and List the processes. Illustrate the working of an epicyclic gear train.	
3.	Explain cooling and dehumidification processes.	
3. 4.	Differentiate between soldering and brazing.	
4. 5.	Explain the principle of Additive manufacturing.	
Э.		5 20
		x 5 = 20 marks
	Part B	
	Answer one full question from each module.	
	MODULE I	
6.	In an air standard Otto cycle the compression ratio is 7 and compression b	egins at 35°C,
	0.1MPa. The maximum temperature of the cycle is 1100°C. Find	
	i) Heat supplied per kg of air,	
	ii) Work done per kg of air,	
	iii)Cycle efficiency	
	Take $C_p = 1.005 \text{ kJ/kgK}$ and $C_v = 0.718 \text{ kJ/kgK}$	10 marks
	OR	
7.	a) Explain the working of a 4 stroke SI engine with neat sketches.	7 marks
	b) Explain the fuel system of a petrol engine.	3 marks
	MODULE II	
8.	a) Explain the working of a vapour compression system with help of a block	
	diagram.	7 marks
	b) Define: Specific humidity, relative humidity and dew point temperature.	3 marks
9.	With the help of a neat sketch, explain the working of a centrifugal pump.	10 marks
	MODULE III	
	2111A	
10.	Explain the two high, three high, four high and cluster rolling mills with neat	
	sketches.	10 marks
11.	a) Describe the arc welding process with a neat sketch.	6 marks

b) Differentiate between up-milling and down-milling operations.

4 marks

SYLLABUS

Module 1

General Introduction to Civil Engineering: Relevance of Civil Engineering in the overall infrastructural development of the country. Responsibility of an engineer in ensuring the safety of built environment. Brief introduction to major disciplines of Civil Engineering like Transportation Engineering, Structural Engineering, Geo-technical Engineering, Water Resources Engineering and Environmental Engineering.

Introduction to buildings: Types of buildings, selection of site for buildings, components of a residential building and their functions.

Building rules and regulations: Relevance of NBC, KBR & CRZ norms (brief discussion only).

Building area: Plinth area, built up area, floor area, carpet area and floor area ratio for a building as per KBR.

Module 2

Surveying: Importance, objectives and principles.

Construction materials, Conventional construction materials: types, properties and uses of building materials: bricks, stones, cement, sand and timber

Cement concrete: Constituent materials, properties and types.

Steel: Steel sections and steel reinforcements, types and uses.

Modern construction materials:- Architectural glass, ceramics, Plastics, composite materials, thermal and acoustic insulating materials, decorative panels, waterproofing materials. Modern uses of gypsum, pre-fabricated building components (brief discussion only).

Module 3

Building Construction: Foundations: Bearing capacity of soil (definition only), functions of foundations, types – shallow and deep (brief discussion only). Load bearing and framed structures (concept only).

Brick masonry: - Header and stretcher bond, English bond & Flemish bond random rubble masonry.

Roofs and floors: - Functions, types; flooring materials (brief discussion only).

Basic infrastructure services: MEP, HVAC, elevators, escalators and ramps (Civil Engineering aspects only), fire safety for buildings.

Green buildings:- Materials, energy systems, water management and environment for green buildings. (brief discussion only).

Module 4

Analysis of thermodynamic cycles: Carnot, Otto, Diesel cycles, Derivation of efficiency of these cycles, Problems to calculate heat added, heat rejected, net work and efficiency. IC Engines: CI, SI, 2-Stroke, 4-Stroke engines. Listing the parts of different types of IC Engines. Efficiencies of IC Engines(Definitions only), Air, Fuel, cooling and lubricating systems in SI and CI Engines, CRDI, MPFI. Concept of hybrid engines.

Module 5

Refrigeration: Unit of refrigeration, reversed Carnot cycle,COP, vapour compression cycle (only description and no problems); Definitions of dry, wet & dew point temperatures, specific humidity and relative humidity, Cooling and dehumidification, Layout of unit and central air conditioners.

Description about working with sketches of: Reciprocating pump, Centrifugal pump, Pelton turbine, Francis turbine and Kaplan turbine. Overall efficiency, Problems on calculation of input and output power of pumps and turbines (No velocity triangles)

Description about working with sketches of: Belt and Chain drives, Gear and Gear trains, Single plate clutches.

Module 6

Manufacturing Process: Basic description of the manufacturing processes – Sand Casting, Forging, Rolling, Extrusion and their applications.

Metal Joining Processes: List types of welding, Description with sketches of Arc Welding, Soldering and Brazing and their applications

Basic Machining operations: Turning, Drilling, Milling and Grinding.

Description about working with block diagram of: Lathe, Drilling machine, Milling machine, CNC Machine. Principle of CAD/CAM, Rapid and Additive manufacturing.

Text Books:

- 1. Rangwala, S. C., Essentials of Civil Engineering, Charotar Publishing House
- 2. Mckay, W.B. and Mckay, J. K., Building Construction, Volumes 1 to 4, Pearson India Education Services

References Books:

- 1. Chen W.F and Liew J Y R (Eds), The Civil Engineering Handbook. II Edition CRC Press (Taylor and Francis)
- Chudley, R and Greeno R, Building construction handbook, Addison Wesley, Longman group, England
- 3. Chudley, R, Construction Technology, Vol. I to IV, Longman group, England Course Plan
- 4. Kandya A A, Elements of Civil Engineering, Charotar Publishing house
- 5. Mamlouk, M. S., and Zaniewski, J. P., Materials for Civil and Construction Engineering, Pearson Publishers
- 6. Rangwala S.C and Dalal K B Building Construction Charotar Publishing house
- 7. Clifford, M., Simmons, K. and Shipway, P., An Introduction to Mechanical Engineering Part I CRC Press
- 8. Roy and Choudhary, Elements of Mechanical Engineering, Media Promoters & Publishers Pvt. Ltd., Mumbai.
- 9. Sawhney, G. S., Fundamentals of Mechanical Engineering, PHI
- 10. G Shanmugam, M S Palanichamy, Basic Civil and Mechanical Engineering, McGraw Hill Education; First edition, 2018
- 11. Benjamin, J., Basic Mechanical Engineering, Pentex Books, 9th Edition, 2018
- 12. Balachandran, P.Basic Mechanical Engineering, Owl Books

Course Contents and Lecture Schedule:

No	Торіс	Course outcomes addressed	No. of Lectures
1	Module I		Total: 7
1.1	General Introduction to Civil Engineering: Relevance of Civil Engineering in the overall infrastructural development of the country. Responsibility of an engineer in ensuring the safety of built environment.	CO1	1
1.2	Brief introduction to major disciplines of Civil Engineering like Transportation Engineering, Structural Engineering, Geo-technical Engineering, Water Resources Engineering and Environmental Engineering.	CO1	2
1.3	Introduction to buildings: Types of buildings, selection of site for buildings, components of a residential building and their functions.	CO2	2
1.4	Building rules and regulations: Relevance of NBC, KBR & CRZ norms (brief discussion only)	CO2	1
1.5	Building area: Plinth area, built up area, floor area, carpet area and floor area ratio for a building as per KBR.	CO2	1
2	Module 2		Total: 7
2.1	Surveying: Importance, objectives and principles.	CO3	1
2.2	Bricks: - Classification, properties of good bricks, and tests on bricks	CO2	1
2.3	Stones: - <i>Qualities</i> of good stones, types of stones and their uses. Cement: - Good qualities of cement, types of cement and their uses.	CO2	1
2.4	Sand: - Classification, qualities of good sand and sieve analysis (basics only). Timber: - Characteristics, properties and uses.	CO2	1
2.5	Cement concrete: - Constituent materials, properties and types, Steel: - Steel sections and steel reinforcements, types and uses.	CO2	1

2.6	Modern construction materials: - Architectural glass, ceramics, plastics, composite materials, thermal and acoustic insulating materials, decorative panels, waterproofing materials, modern uses of gypsum, pre-fabricated building components (brief discussion only)								
3	Module 3								
3.1	Foundations: - Bearing capacity of soil (definition only), functions of foundations, types – shallow and deep (brief discussion only). Brick masonry: - Header and stretcher bond, English bond & Flemish bond— elevation and plan (one & one and a half brick wall only). Random rubble masonry.	CO2	2						
3.2	Roofs: Functions, types; roofing materials (brief discussion only) Floors: Functions, types; flooring materials (brief discussion only)	CO2	2						
3.3	Basic infrastructure services: MEP, HVAC, Elevators, escalators and ramps (Civil Engineering aspects only) fire safety for buildings	CO4	2						
3.4	Green buildings:- Materials, energy systems, water management and environment for green buildings. (brief discussion only)	CO5	1						
4	MODULE 4		1						
4.1	Analysis of thermodynamic cycles: Carnot, Otto, and Diesel cy Derivation of efficiency of these cycles, Problems to calculate hadded, heat rejected, net work and efficiency								
4.2	IC Engines: CI, SI, 2-Stroke, 4-Stroke engines. Listing the parts different types of IC Engines, efficiencies of IC Engines(Descriptionly)								
4.3	Air, Fuel, cooling and lubricating systems in SI and CI Engines, CI MPFI. Concept of hybrid engines	RDI, 2							
5	MODULE 5	<u> </u>							
5.1	Refrigeration: Unit of refrigeration, reversed Carnot cycle, COP, vap compression cycle (only description and no problems)	oour 1							
5.2	Definitions of dry, wet & dew point temperatures, specific humidity and 1 relative humidity, Cooling and dehumidification, Layout of unit and central air conditioners.								

5.3	Description about working with sketches: Reciprocating pump, Centrifugal pump, Pelton turbine, Francis turbine and Kaplan turbine. Overall efficiency, Problems on calculation of input and output power of pumps and turbines (No velocity triangles)	4
5.4	Description about working with sketches of: Belt and Chain drives, Gear and Gear trains, Single plate clutches	3
6	MODULE 6	V.
6.1	Manufacturing Process: Basic description of the manufacturing processes – Sand Casting, Forging, Rolling, Extrusion and their applications.	2
6.2	Metal Joining Processes :List types of welding, Description with sketches of Arc Welding, Soldering and Brazing, and their applications	1
6.3	Basic Machining operations: Turning, Drilling, Milling and Grinding Description about working with block diagrams of: Lathe, Drilling machine, Milling machine, CNC Machine	3
6.4	Principle of CAD/CAM, Rapid and Additive manufacturing	1

CYT 100	ENGINEERING CHEMISTRY	CATEGORY	L	Т	P	CREDIT	YEAR OF INTRODUCTION
		BSC	3	1	0	4	2019

Preamble: To enable the students to acquire knowledge in the concepts of chemistry for engineering applications and to familiarize the students with different application oriented topics like spectroscopy, electrochemistry, instrumental methods etc. Also familiarize the students with topics like mechanism of corrosion, corrosion prevention methods, SEM, stereochemistry, polymers, desalination etc., which enable them to develop abilities and skills that are relevant to the study and practice of chemistry.

Prerequisite: Concepts of chemistry introduced at the plus two levels in schools

Course outcomes: After the completion of the course the students will be able to

CO 1	Apply the basic concepts of electrochemistry and corrosion to explore its possible
	applications in various engineering fields.
CO 2	Understand various spectroscopic techniques like UV-Visible, IR, NMR and its
	applications.
CO 3	Apply the knowledge of analytical method for characterizing a chemical mixture or a
	compound. Understand the basic concept of SEM for surface characterisation of
	nanomaterials.
CO 4	Learn about the basics of stereochemistry and its application. Apply the knowledge of
	conducting polymers and advanced polymers in engineering.
CO 5	Study various types of water treatment methods to develop skills for treating
	wastewater.

Mapping of course outcomes with program outcomes

	PO 1	PO 2	PO 3	PO 4	PO 5	PO 6	PO 7	PO 8	PO 9	PO	РО	РО
				- 0.0		100				10	11	12
CO 1	1	2	1									
CO 2	1	1		1	2							
CO 3	1	1		1	2	1000						
CO 4	2	1										
CO 5	1			1			3					

Assessment Pattern

Bloom's Category	Continuous Asse	essment Tests	End Semester Examination		
	1	2			
Remember	15	15	30		
Understand	25	25	50		
Apply	10	10	20		
Analyse	0.000	114 100	A 4 10 X A		
Evaluate	2.151111	911 Ko	4-14-0V		
Create					

End Semester Examination Pattern: There will be two parts- Part A and Part B. Part A contains 10 questions (2 questions from each module), having 3 marks for each question. Students should answer all questions. Part B contains 2 questions from each module, of which student should answer any one. Each question can have maximum 2 subdivisions and carries 14 marks.

Course Level Assessment Questions

Course Outcome 1 (CO 1):

1. What is calomel electrode? Give the reduction reaction (3 Marks)

2. List three important advantages of potentiometric titration (3 Marks)

3. (a) Explain how electroless plating copper and nickel are carried out (10 Marks)

(b) Calculate the emf of the following cell at 30° C, Z n / Zn $^{2+}$ (0.1M) // Ag $^{+}$ (0.01M) // Ag.

Given $E^0 Zn^{2+}/Zn = -0.76 V$, $E^0 Ag^+/Ag = 0.8 V$. (4 Marks)

Course Outcome 2 (CO 2)

1. State Beer Lambert's law (3 Marks)

2. List the important applications of IR spectroscopy (3 Marks)

3. (a) What is Chemical shift? What are factors affecting Chemical shift? How ¹H NMR spectrum of CH₃COCH₂Cl interpreted using the concept of chemical shift. (10 Marks)

(b) Calculate the force constant of HF molecule, if it shows IR absorption at 4138 cm⁻¹. Given that atomic masses of hydrogen and fluorine are 1u and 19u respectively. (4 Marks)

Course Outcome 3 (CO 3):

1. Distinguish between TGA and DTA (3 Marks)

2. Give two differences between GSC and GLC (3 Marks)

3. (a) Explain the principle, instrumentation and procedure of HPLC	(10 Marks)
(b) Interpret TGA of CaC ₂ O ₄ . H ₂ O	(4 Marks)
Course Outcome 4 (CO 4):	
1. Explain the geometrical isomerism in double bonds	(3 Marks)
2. What are the rules of assigning R-S notation?	(3 Marks)
3. (a) What are conducting polymers? How it is classified? Give the property of the property o	reparation of polyaniline (10 Marks)
(b) Draw the stereoisomers possible for CH ₃ -(CHOH) ₂ -COOH	(4 Marks)
Course Outcome 5 (CO 5):	
1. What is degree of hardness?	(3 Marks)
2. Define BOD and COD	(3 Marks)
3. (a) Explain the EDTA estimation of hardness	(10 Marks)
MODEL QUESTION PAPER	1
	Total Pages:
Reg No.: Name:	
APJ ABDUL KALAM TECHNOLOGICAL UNI FIRST SEMESTER B.TECH DEGREE EXAMI	
Course Code: CYT100,	VATION
Course Name: ENGINEERING CHEMISTRY	
Max. Marks: 100	Duration: 3 Hours
PART A	
Answer all questions, each carries 3 ma	arks Marks
1 What is potentiometric titration? How the end point is det	ermined graphically? (3)
What is Galvanic series? How is it different from electroch	emical series? (3)
Which of the following molecules can give IR absorption?	Give reason? (3)
(a) O_2 (b) H_2O (c) N_2 (d) HCI	dan 2 Circa managa (2)
Which of the following molecules show UV-Visible absorpt (a) Ethane (b) Butadiene (c) Benzene	cion? Give reason. (3)

- 5 What are the visualization techniques used in TLC? (3)
- 6 Write the three important applications of nanomaterials. (3)
- 7 Draw the Fischer projection formula and find R-S notation of (3)

- 8 Write the structure of a) Polypyrroleb) Kevlar. (3
- 9 What is break point chlorination? (3)
- 10 What is reverse osmosis? (3)

PART B

Answer any one full question from each module, each question carries 14 marks Module 1

- a) Give the construction of Li-ion cell. Give the reactions that take place at the (10) electrodes during charging and discharging. What happens to anodic material when the cell is 100% charged.
 - b) Calculate the standard electrode potential of Cu, if its electrode potential at 25 °C (4) is 0.296 V and the concentration of Cu²⁺ is 0.015 M.

OR

- 12 a) Explain the mechanism of electrochemical corrosion of iron in oxygen rich and oxygen (10) deficient acidic and basic environments.
 - b) Given below are reduction potentials of some species

(4)

$$MnO_4^{-1} + 8H^+ + 5e \rightarrow Mn^{2+} + 4H_2O; E^0 = +1.51 \text{ V}$$

 $Cl_2 + 2e \rightarrow 2Cl^-; E^0 = +1.36 \text{ V}$

$$S_2O_8^{2-} + 2e \rightarrow 2SO_4^{2-}$$
; $E^0 = +1.98 \text{ V}$

Use the above data to examine whether the acids, dil. HCl and dil. H₂SO₄, can be used to provide acid medium in redox titrations involving KMnO₄.

Module 2

- a) What is spin-spin splitting? Draw the NMR spectrum of (i) CH₃ CH₂CH₂ Br (ii) (10) CH₃CH(Br)CH₃ Explain how NMR spectrum can be used to identify the two isomers.
 - b) A dye solution of concentration 0.08M shows absorbance of 0.012 at 600 nm; while a (4) test solution of same dye shows absorbance of 0.084 under same conditions. Find the concentration of the test solution.

OR

- 14 a) Explain the basic principle of UV-Visible spectroscopy. What are the possible (10) electronic transitions? Explain with examples.
 - b) Sketch the vibrational modes of CO₂ and H₂O. Which of them are IR active? (4)

Module 3

- Explain the principle, instrumentation and procedure involved in gas chromatography. 15 a) (4)
 - Explain the DTA of CaC₂O₄.H₂O with a neat sketch. b)

- Explain the various chemical methods used for the synthesis of nanomaterial (10)16 a)
 - b) How TGA is used to analyse the thermal stability of polymers?

Module 4

What are conformers? Draw thecis and transisomers of 1, 3-dimethylcylohexane. (10) 17 a) Which conformer (chair form) is more stable in each case?

OR

b) What is ABS? Give properties and applications.

(4)

(4)

(10)

(4)

- 18 Explain the various structural isomers with suitable example. a)
 - b) What is OLED? Draw a labelled diagram.

Module 5

- 19 What are ion exchange resins? Explain ion exchange process for removal of hardness (10) a) of water? How exhausted resins are regenerated?
 - b) 50 mL sewage water is diluted to 2000 mL with dilution water; the initial dissolved (4) oxygen was 7.7 ppm. The dissolved oxygen level after 5 days of incubation was 2.4 ppm. Find the BOD of the sewage.

OR

- What are the different steps in sewage treatment? Give the flow diagram. Explain the (10) 20 a) working of trickling filter.
 - b) Calculate the temporary and permanent hardness of a water sample which contains (4) $[Ca^{2+}] = 160 \text{ mg/L}, [Mg^{2+}] = 192 \text{ mg/L} \text{ and } [HCO_3^-] = 122 \text{ mg/L}.$

Syllabus

Module 1

Electrochemistry and Corrosion

Introduction - Differences between electrolytic and electrochemical cells - Daniel cell - redox reactions - cell representation. Different types of electrodes (brief) - Reference electrodes - SHE -Calomel electrode - Glass Electrode - Construction and Working. Single electrode potential definition - Helmholtz electrical double layer -Determination of E⁰ using calomel electrode.Determination of pH using glass electrode.Electrochemical series and its applications. Free energy and EMF - Nernst Equation - Derivation - single electrode and cell (Numericals) -Application -Variation of emf with temperature. Potentiometric titration - Introduction -Redox titration only.Lithiumion cell - construction and working.Conductivity- Measurement of conductivity of a solution (Numericals).

Corrosion-Electrochemicalcorrosion - mechanism. Galvanic series- cathodic protection - electroless plating -Copper and Nickel plating.

Module 2

Spectroscopic Techniques and Applications

Introduction- Types of spectrum - electromagnetic spectrum - molecular energy levels - Beer Lambert's law (Numericals). UV-Visible Spectroscopy — Principle - Types of electronic transitions - Energy level diagram of ethane, butadiene, benzene and hexatriene. Instrumentation of UV-Visible spectrometer and applications.IR-Spectroscopy — Principle - Number of vibrational modes - Vibrational energy states of a diatomic molecule and -Determination of force constant of diatomic molecule (Numericals) —Applications. ¹H NMR spectroscopy — Principle - Relation between field strength and frequency - chemical shift - spin-spin splitting (spectral problems) - coupling constant (definition) - applications of NMR- including MRI (brief).

Module 3

Instrumental Methods and Nanomaterials

Thermal analysis -TGA- Principle, instrumentation (block diagram) and applications -TGA of $CaC_2O_4.H_2O$ and polymers. DTA-Principle, instrumentation (block diagram) and applications - DTA of $CaC_2O_4.H_2O$. Chromatographic methods - Basic principles and applications of column and TLC-Retention factor. GC and HPLC-Principle, instrumentation (block diagram) - retention time and applications.

Nanomaterials - Definition - Classification - Chemical methods of preparation - Hydrolysis and Reduction - Applications of nanomaterials - Surface characterisation -SEM — Principle and instrumentation (block diagram).

Module 4

Stereochemistry and Polymer Chemistry

Isomerism-Structural, chain, position, functional, tautomerism and matamerism - Definition with examples - Representation of 3D structures-Newman, Sawhorse, Wedge and Fischer projection of substituted methane and ethane. Stereoisomerism - Geometrical isomerism in double bonds and cycloalkanes (cis-trans and E-Z notations). R-S Notation — Rules and examples - Optical isomerism, Chirality, Enantiomers and Diastereoisomers-Definition with examples.Conformational analysis of ethane, butane, cyclohexane, mono and di methyl substituted cyclohexane.

Copolymers - Definition - Types - Random, Alternating, Block and Graft copolymers - ABS - preparation, properties and applications. Kevlar-preparation, properties and applications. Conducting polymers - Doping -Polyaniline and Polypyrrole - preparation properties and applications. OLED - Principle, construction and advantages.

Module 5

Water Chemistry and Sewage Water Treatment

Water characteristics - Hardness - Types of hardness- Temporary and Permanent - Disadvantages of hard water -Units of hardness- ppm and mg/L -Degree of hardness (Numericals) - Estimation of

hardness-EDTA method (Numericals). Water softening methods-Ion exchange process-Principle, procedure and advantages. Reverse osmosis – principle, process and advantages. Municipal water treatment (brief) - Disinfection methods - chlorination, ozone and UV irradiation.

Dissolved oxygen (DO) -Estimation (only brief procedure-Winkler's method), BOD and COD-definition, estimation (only brief procedure) and significance (Numericals). Sewage water treatment - Primary, Secondary and Tertiary - Flow diagram -Trickling filter and UASB process.

Text Books

- 1. B. L. Tembe, Kamaluddin, M. S. Krishnan, "Engineering Chemistry (NPTEL Web-book)", 2018.
- 2. P. W. Atkins, "Physical Chemistry", Oxford University Press, 10th edn., 2014.

Reference Books

- 1. C. N. Banwell, "Fundamentals of Molecular Spectroscopy", McGraw-Hill, 4thedn., 1995.
- 2. Donald L. Pavia, "Introduction to Spectroscopy", Cengage Learning India Pvt. Ltd., 2015.
- 3. B. R. Puri, L. R. Sharma, M. S. Pathania, "Principles of Physical Chemistry", Vishal Publishing Co., 47th Edition, 2017.
- 4. H. H. Willard, L. L. Merritt, "Instrumental Methods of Analysis", CBS Publishers, 7th Edition, 2005.
- 5. Ernest L. Eliel, Samuel H. Wilen, "Stereo-chemistry of Organic Compounds", WILEY, 2008.
- 6. Raymond B. Seymour, Charles E. Carraher, "Polymer Chemistry: An Introduction", Marcel Dekker Inc; 4th Revised Edition, 1996.
- 7. MuhammedArif, Annette Fernandez, Kavitha P. Nair "Engineering Chemistry", Owl Books, 2019.
- 8. Ahad J., "Engineering Chemistry", Jai Publication, 2019.
- 9. Roy K. Varghese, "Engineering Chemistry", Crownplus Publishers, 2019.
- 10. Soney C. George, RinoLaly Jose, "Text Book of Engineering Chemistry", S. Chand & Company Pvt Ltd, 2019.

Course Contents and Lecture Schedule

No	Topic	No. of Lectures (hrs)
1	Electrochemistry and Corrosion	9
1.1	Introduction - Differences between electrolytic and electrochemical cells- Daniel cell - redox reactions - cell representation. Different types of electrodes (brief) - Reference electrodes- SHE - Calomel electrode - Glass Electrode - Construction and Working.	2
1.2	Single electrode potential – definition - Helmholtz electrical double layer - Determination of E ⁰ using calomel electrode. Determination of pH using glass electrode. Electrochemical series and its applications. Free energy and EMF - Nernst Equation – Derivation - single electrode and cell (Numericals) - Application - Variation of emf with temperature.	3
1.3	Potentiometric titration - Introduction -Redox titration only. Lithiumion cell - construction and working. Conductivity- Measurement of conductivity of a solution (Numericals).	2
1.4	Corrosion-Electrochemicalcorrosion – mechanism. Galvanic series- cathodic protection - electroless plating –Copper and Nickel plating.	2
2	Spectroscopic Techniques and Applications	9
2.1	Introduction- Types of spectrum - electromagnetic spectrum - molecular energy levels - Beer Lambert's law (Numericals).	2
2.2	UV-Visible Spectroscopy – Principle - Types of electronic transitions - Energy level diagram of ethane, butadiene, benzene and hexatriene. Instrumentation of UV-Visible spectrometer and applications.	2
2.3	IR-Spectroscopy – Principle - Number of vibrational modes -Vibrational energy states of a diatomic molecule and -Determination of force constant of diatomic molecule (Numericals) –Applications.	2
2.4	¹ H NMR spectroscopy – Principle - Relation between field strength and frequency - chemical shift - spin-spin splitting (spectral problems) - coupling constant (definition) - applications of NMR- including MRI (brief).	3
3	Instrumental Methods and Nanomaterials	9
3.1	Thermal analysis –TGA- Principle, instrumentation (block diagram) and applications – TGA of CaC_2O_4 . H_2O and polymers. DTA-Principle, instrumentation (block diagram) and applications - DTA of CaC_2O_4 . H_2O .	2

3.2	Chromatographic methods - Basic principles and applications of column and TLC-Retention factor.	2
3.3	GC and HPLC-Principle, instrumentation (block diagram) - retention time and applications.	2
3.4	Nanomaterials - Definition - Classification - Chemical methods of preparation - Hydrolysis and Reduction - Applications of nanomaterials - Surface characterisation -SEM — Principle and instrumentation (block diagram).	3
4	Stereochemistry and Polymer Chemistry	9
4.1	Isomerism-Structural, chain, position, functional, tautomerism and matamerism - Definition with examples - Representation of 3D structures-Newman, Sawhorse, Wedge and Fischer projection of substituted methane and ethane. Stereoisomerism - Geometrical isomerism in double bonds and cycloalkanes (cistrans and E-Z notations).	2
4.2	R-S Notation – Rules and examples - Optical isomerism, Chirality, Enantiomers and Diastereoisomers-Definition with examples.	1
4.3	Conformational analysis of ethane, butane, cyclohexane, mono and di methyl substituted cyclohexane.	2
4.4	Copolymers - Definition - Types - Random, Alternating, Block and Graft copolymers - ABS - preparation, properties and applications. Kevlar-preparation, properties and applications. Conducting polymers - Doping -Polyaniline and Polypyrrole - preparation properties and applications. OLED - Principle, construction and advantages.	4
5	Water Chemistry and Sewage Water Treatment	9
5.1	Water characteristics - Hardness - Types of hardness- Temporary and Permanent - Disadvantages of hard water -Units of hardness- ppm and mg/L -Degree of hardness (Numericals) - Estimation of hardness-EDTA method (Numericals). Water softening methods-lon exchange process-Principle, procedure and advantages. Reverse osmosis – principle, process and advantages.	3
5.2	Municipal water treatment (brief) - Disinfection methods - chlorination, ozone andUV irradiation.	2
5.3	Dissolved oxygen (DO) -Estimation (only brief procedure-Winkler's method), BOD and COD-definition, estimation (only brief procedure) and significance (Numericals).	2
5.4	Sewage water treatment - Primary, Secondary and Tertiary - Flow diagram - Trickling filter and UASB process.	2

EST	ENGINEERING	CATEGORY	L	T	Р	CREDIT	Year of Introduction
100	MECHANICS	ESC	2	1	0	3	2019

Preamble: Goal of this course is to expose the students to the fundamental concepts of mechanics and enhance their problem-solving skills. It introduces students to the influence of applied force system and the geometrical properties of the rigid bodies while stationary or in motion. After this course students will be able to recognize similar problems in real-world situations and respond accordingly.

Prerequisite: Nil

Course Outcomes: After completion of the course the student will be able to:

CO 1	Recall principles and theorems related to rigid body mechanics
CO 2	Identify and describe the components of system of forces acting on the rigid body
CO 3	Apply the conditions of equilibrium to various practical problems involving different force system.
CO 4	Choose appropriate theorems, principles or formulae to solve problems of mechanics.
CO 5	Solve problems involving rigid bodies, applying the properties of distributed areas and masses

Mapping of course outcomes with program outcomes (Minimum requirement)

	PO 1	PO 2	PO 3	PO 4	PO 5	PO 6	PO 7	PO 8	PO 9	PO 10	PO 11	PO 12
CO 1	2	2	-	-	-	-	-	-	-	-	-	-
CO 2	3	3	-	-	- 1	1. 1.14	-	-	-	-	-	-
CO 3	3	3	-	- []	-	31-3	4 - 1	1 -	-	-	-	-
CO 4	3	3		-	-	-	-	-	-	-	-	-
CO 5	3	3	-		- 1			-	1-1	-	-	-

Assessment Pattern

	Continuous Assessi	ment Tests	
Bloom's Category	Test 1 (Marks)	Test 2 (Marks)	End Semester Examination (Marks)
Remember	10	10	15
Understand	10	10	15
Apply	30	30	70
Analyse			
Evaluate			
Create			

Mark distribution

CIE marks	ESE marks	ESE Duration
50	100	3 hours
		marks marks

Continuous Internal Evaluation Pattern:

Attendance : 10 marks
Continuous Assessment Test (2 numbers) : 25 marks
Assignment/Quiz/Course project : 15 marks

<u>End Semester Examination Pattern:</u> There will be two parts; Part A and Part B. Part A contain 10 questions with 2 questions from each module, having 3 marks for each question. Students should answer all questions. Part B contains 2 questions from each module of which student should answer any one. Each question can have maximum 2 sub-divisions and carry 14 marks.

Course Level Assessment Questions:

Part A

Course Outcome 1 (CO1): (One question from each module to meet the course objective 1: To recall principles and theorems related to rigid body mechanics)

- 1. Explain D'Alembert's principle
- 2. Distinguish static and dynamic friction
- 3. State and explain perpendicular axis theorem

Course Outcome 2 (CO2) (One question from each module to meet the course objective 2: To identify and describe the components of system of forces acting on the rigid body)

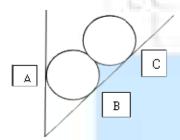
- 1. A simply supported beam AB of span 5 m is carrying point loads 5 kN, 3 kN and 2 kN at 1m, 3m and 4m respectively from support A. Calculate the support reaction at B.
- 2. A gymnast holding onto a bar, is suspended motionless in mid-air. The bar is supported by two ropes that attach to the ceiling. Diagram the forces acting on the combination of gymnast and bar
- 3. While you are riding your bike, you turn a corner following a circular arc. Illustrate the forces that act on your bike to keep you along the circular path?

Part B

All the questions under this section shall assess the learning levels corresponding to the course outcomes listed below.

CO 3	To apply the conditions of equilibrium to various practical problems involving different force system.
CO 4	To choose appropriate theorems, principles or formulae to solve problems of mechanics.
CO 5	To solve problems involving rigid bodies, applying the properties of distributed areas and masses

1. Two rollers each of weight 100 N are supported by an inclined plane and a vertical wall. Find the reaction at the points of contact A, B, C. Assume all the surfaces to be smooth.

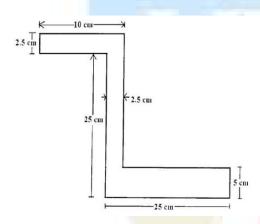


Course outcome identifier	Description of course outcome	Learning level assessed	Marks allocated
CO 3	To apply the conditions of equilibrium to various practical problems involving different force system.	Applying – (Sketch the free body diagram that represent equilibrium state of the body)	4
CO 4	To choose appropriate theorems, principles or formulae to solve problems of mechanics.	Applying (Choose the equations and formulae required for calculation)	4
CO 5	To solve problems involving rigid bodies, applying the properties of distributed areas and masses	Applying (Solve the problem based on the descriptions given in CO3 and CO4)	6
	Total		14

2. A cylindrical disc, 50 cm diameter and cm thickness, is in contact with a horizontal conveyor belts running at uniform speeds of 5 m/s. Assuming there is no slip at points of contact determine (i) angular velocity of disc (ii) Angular acceleration of disc if velocity of conveyor changes to 8 m/s. Also compute the moment acting about the axis of the disc in both cases.

Course outcome identifier	Description of course outcome	Learning level assessed	Marks allocated
CO 3	To apply the conditions of equilibrium to various practical problems involving different force system.	Applying – (Sketch the free body diagram that represent state of the body)	4
CO 4	To choose appropriate theorems, principles or formulae to solve problems of mechanics.	Applying (Choose the equations and formulae required for calculation)	4
CO 5	To solve problems involving rigid bodies, applying the properties of distributed areas and masses	Applying (Solve the problem based on the descriptions given in CO3 and CO4)	6
	Total		14

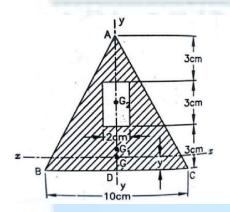
3. Determine the centroid of the given section



Course outcome identifier	Description of course outcome	Learning level assessed	Marks allocat ed
CO 3	To apply the conditions of equilibrium to various practical problems involving different force system.	Applying – (Illustrate the computation of centroid for the given geometrical shape)	4
CO 4	To choose appropriate theorems, principles or formulae to solve problems of mechanics.	Applying (Choose the equations and formulae required for calculation)	4
CO 5	To solve problems involving rigid bodies, applying the properties of distributed	Applying (Solve the problem based on the descriptions	6

	areas and masses	given in CO3 and CO4)	
Total			14

4. A rectangular hole is made in a triangular section as shown. Find moment of inertia about the section x-x passing through the CG of the section and parallel to BC.



Course outcome identifier	Description of course outcome	Learning level assessed	Marks allocated
CO 3	To apply the conditions of equilibrium to various practical problems involving different force system.	Applying – (Illustrate the computation of moment of inertia for the given geometrical shape)	4
CO 4	To choose appropriate theorems, principles or formulae to solve problems of mechanics.	Applying (Choose the equations and formulae required for calculation)	4
CO 5	To solve problems involving rigid bodies, applying the properties of distributed areas and masses	Applying (Solve the problem based on the descriptions given in CO3 and CO4)	6
Total			

Model Question Paper

QP CODE:		
		Reg No.:
	Name:_	
APJ ABDUL KALAM TECHNOLOGICAL UI	NIVERSITY FIRST SEMES	TER B.TECH DEGREE EXAMINATION,
	MONTH & YEAR	
	A PROPERTY OF THE PARTY OF THE	

Course Code: EST 100

ENGINEERING MECHANICS

Max. Marks: 100 Duration: 3 hours

Part A

(Answer all questions; each question carries 3 marks)

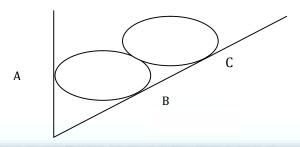
- 1. Explain D'Alembert's principle
- 2. Distinguish static and dynamic frictioni.
- 3. State and explain perpendicular axis theorem.
- 4. A simply supported beam AB of span 5 m is carrying point loads 5 kN, 3 kN and 2 kN at 1m, 3m and 4m respectively from support A. Calculate the support reaction at B.
- 5. A gymnast holding onto a bar, is suspended motionless in mid-air. The bar is supported by two ropes that attach to the ceiling. Diagram the forces acting on the combination of gymnast and bar
- 6. While you are riding your bike, you turn a corner following a circular arc. Illustrate the forces that act on your bike to keep you along the circular path?
- 7. Compare damped and undamped free vibrations.
- 8. State the equation of motion of a rotating rigid body, rotating about its fixed axis.
- 9. Illustrate the significance of instantaneous centre in the analysis of rigid body undergoing rotational motion.
- 10. Highlight the principles of mechanics applied in the evaluation of elastic collusion of rigid bodies.

PART B

(Answer one full question from each module, each question carries 14 marks)

Module -I

11. Two identical rollers each of weight 100 N are supported by an inclined plane, making an angle of 30° with the vertical, and a vertical wall. Find the reaction at the points of contact A, B, C. Assume all the surfaces to be smooth. (14 marks)

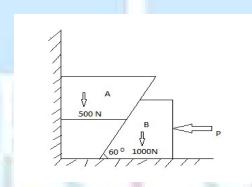


12. A string tied to a wall is made to pass over a pulley placed 2m away from it. A weight P is attached to the string such that the string stretches by 2m from the support on the wall to the location of attachment of weight. Determine the force P required to maintain 200 kg body in position for $\theta = 30^{\circ}$, The diameter of pulley B is negligible. (14 marks)

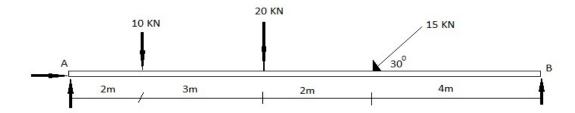
Module - 2

13. Two blocks A & B are resting against a wall and the floor as shown in figure below. Find the value of horizontal force P applied to the lower block that will hold the system in equilibrium. Coefficient of friction are: 0.25 at the floor, 0.3 at the wall and 0.2 between the blocks.

(14 marks)

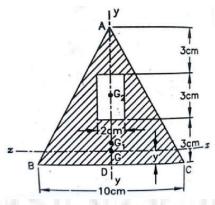


14. A beam is hinged at A and roller supported at B. It is acted upon by loads as shown below. Find the reactions at A & B. (14 marks)

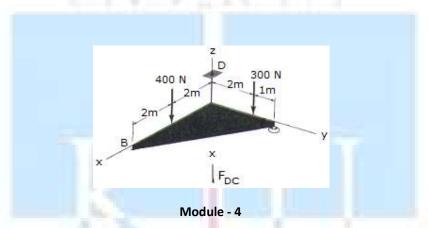


Module - 3

15. A rectangular hole is made in a triangular section as shown. Find moment of inertia about the section x-x passing through the CG of the section and parallel to BC. (14 marks)



16. Support A has ball and socket connection. Roller support at B prevents motion in the -z direction. Corner C is tied to D by a rope. The triangle is weightless. Determine the unknown force components acting at A, B, and C. (14 marks)



- 17. A cricket ball is thrown by a fielder from a height of 2m at an angle of 30° to the horizontal with an initial velocity of 20 m/s, hits the wickets at a height of 0.5 m from the ground. How far was the fielder from the wicket? (14 marks)
- 18. An engine of weight 500 kN pull a train weighing 1500 kN up an incline of 1 in 100. The train starts from rest and moves with constant acceleration against a resistance of 5 N/kN. It attains a maximum speed of 36 kmph in 1 km distance. Determine the tension in the coupling between train and engine and the traction force developed by the engine. (14marks)

Module - 5

- 19. A cylindrical disc, 50 cm diameter and 10 cm thickness having mass of 10 kg, is in contact with a horizontal conveyor belt running at uniform speeds of 5 m/s. Assuming there is no slip at points of contact determine (i) angular velocity of disc (ii) Angular acceleration of disc if velocity of conveyor changes to 8 m/s in 10 seconds. Also compute the moment acting about the axis of the disc in both cases. (14 marks)
- 20. A wheel rotating about fixed axis at 20 rpm is uniformly accelerated for 70 seconds during which time it makes 50 revolutions. Find the (i) angular velocity at the end of this interval and (ii) time required for the velocity to reach 100 revolutions per minute. (14 marks)

SYLLABUS

Module 1

Introduction to Engineering Mechanics-statics-basic principles of statics-Parallelogram law, equilibrium law, principles of superposition and transmissibility, law of action and reaction(review) free body diagrams.

Concurrent coplanar forces-composition and resolution of forces-resultant and equilibrium equations – methods of projections – methods of moments – Varignon's Theorem of moments.

Module 2

Friction – sliding friction - Coulomb's laws of friction – analysis of single bodies –wedges, ladder-analysis of connected bodies .

Parallel coplanar forces – couple - resultant of parallel forces – centre of parallel forces – equilibrium of parallel forces – Simple beam subject to concentrated vertical loads. General coplanar force system - resultant and equilibrium equations.

Module 3

Centroid of composite areas—moment of inertia-parallel axis and perpendicular axis theorems. Polar moment of inertia, radius of gyration, mass moment of inertia-ring, cylinder and disc.

Theorem of Pappus Guldinus(demonstration only)

Forces in space - vectorial representation of forces, moments and couples –resultant and equilibrium equations – concurrent forces in space (simple problems only)

Module 4

Dynamics – rectilinear translation - equations of kinematics(review)

kinetics – equation of motion – D'Alembert's principle. – motion on horizontal and inclined surfaces, motion of connected bodies. Impulse momentum equation and work energy equation (concepts only).

Curvilinear translation - equations of kinematics -projectile motion(review), kinetics - equation of motion. Moment of momentum and work energy equation (concepts only).

Module 5

Rotation – kinematics of rotation- equation of motion for a rigid body rotating about a fixed axis – rotation under a constant moment.

Plane motion of rigid body – instantaneous centre of rotation (concept only).

Simple harmonic motion – free vibration –degree of freedom- undamped free vibration of spring mass system-effect of damping(concept only)

Text Books

- 1. Timoshenko and Young, Engineering Mechanics, McGraw Hill Publishers
- 2. Shames, I. H., Engineering Mechanics Statics and Dynamics, Prentice Hall of India.
- 3. R. C. Hibbeler and Ashok Gupta, Engineering Mechanics, Vol. I statics, Vol II Dynamics, Pearson Education.

References

- 1. Merriam J. L and Kraige L. G., Engineering Mechanics Vols. 1 and 2, John Wiley.
- 2. Tayal A K, Engineering Mechanics Statics and Dynamics, Umesh Publications
- 3. Bhavikkatti, S.S., Engineering Mechanics, New Age International Publishers
- 4. F.P.Beer abd E.R.Johnston (2011), Vector Mechanics for Engineers, Vol.I-Statics, Vol.II-Dynamics, 9^{th} Ed, Tata McGraw Hill
- 5. Rajasekaran S and Sankarasubramanian G, Engineering Mechanics Statics and Dynamics, Vikas Publishing House Pvt Ltd.

Course Contents and Lecture Schedule:

Module	Topic	Course outcomes addressed	No. of Hours
1	Module 1		Total: 7
1.1	Introduction to engineering mechanics – introduction on statics and dynamics - Basic principles of statics – Parellogram law, equilibrium law – Superposition and transmissibility, law of action and reaction (review the topics)	CO1 and	1
1.2	Free body diagrams. Degree of freedom-types of supports and nature of reactions - exercises for free body diagram preparation – composition and resolution of forces, resultant and equilibrium equations (review the topics) - numerical exercises for illustration.	CO1 and CO2	1
1.3	Concurrent coplanar forces - analysis of concurrent forces -methods of projections - illustrative numerical exercise - teacher assisted problem solving.	CO1 and	1
1.4	Analysis of concurrent forces -methods of moment-Varignon's Theorem of Moments - illustrative numerical exercise— teacher assisted problem solving.	CO1 and	1
1.5	Analysis of concurrent force systems – extended problem solving - Session I.	CO3,CO4 and CO5	1
1.6	Analysis of concurrent force systems – extended problem solving - Session II – learning review quiz.	CO3,CO4 and CO5	1
1.7	Analysis of concurrent force systems – extended problem solving - Session III.	CO3,CO4 and CO5	1
2	Module 2		Total: 7
2.1	Friction – sliding friction - Coulomb's laws of friction – analysis of single bodies –illustrative examples on wedges and ladder-teacher	CO1 and	1

4	Module 4		Total: 7
	equations for concurrent forces in space.		
	problems to illustrate the application of resultant and equilibrium	and CO5	_
3.7	for concurrent forces in space – concurrent forces in space - 2 simple	CO3,CO4	1
3.7	representations of forces, moments and couples to be done in class. Solution to practice problems - resultant and equilibrium equations		
	moments and couples – simple problems to illustrate vector	CO2	1
3.6	Introduction to forces in space – vectorial representation of forces,	CO1,and	1
	Theorem of Pappus Guldinus - Demonstration		
	Mass moment of inertia of ring, cylinder and uniform disc.	CO2	1
3.5	Polar moment of inertia, Radius of gyration.	CO1 and	
3.4	Solutions to practice problems — problems related to centroid and moment of inertia - problems for practice to be done by self.	CO3, CO4 and CO5	1
3.3	Moment of inertia - perpendicular axis theorem - example for illustration to be given as hand out and discussion on the solved example.	CO1 and CO2	1
2.2	problems for practice to be done by self.	CO2	1
3.2	Moment of inertia- parallel axis theorem –examples for illustration -	CO1 and	1
	figures in combination - composite areas- examples for illustration – problems for practice to be done by self.	CO2	_
3.1	Centroid of simple and regular geometrical shapes – centroid of	CO1 and	1
3	Module 3		Total: 7
	evaluate learning level.	and CO5	
2.7	General coplanar force system - Extended problem solving - Quiz to	CO3, CO4	1
	illustrative examples	and CO5	
2.6	General coplanar force system-resultant and equilibrium equations -	CO3, CO4	1
2.5	General coplanar force system - resultant and equilibrium equations - illustrative examples- teacher assisted problem solving.	CO1 and	1
	subject to concentrated vertical loads.		_
	of parallel forces – equilibrium of parallel forces – Simple beam	CO2	
2.4	Parallel coplanar forces – couple - resultant of parallel forces – centre	CO1 and	1
2.3	Problems on friction-extended problem solving	CO3,C04 and CO5	1
2.2	Problems on friction - analysis of connected bodies. illustrative numerical exercise—teacher assisted problem solving.	CO3, CO4 and CO5	1
	assisted problem solving tutorials using problems from wedges and ladder.		

4.1	Introduction to dynamics — review of rectilinear translation - equations of kinematics — problems to review the concepts — additional problems involving extended application as exercises .	CO1 and	1
4.2	Solutions to exercises with necessary explanation given as hand out – introduction to kinetics – equation of motion – D'Alembert's principle – illustration of the concepts using one numerical exercise from motion on horizontal and inclined surfaces.	CO1 and CO2	1
4.3	Motion of connected bodies - example for illustration to be given as hand out and discussion on the solved example – problems for practice to be done by self.	CO3, CO4 and CO5	1
4.4	Motion of connected bodies-extended problem solving.	CO3, CO4 & CO5	1
4.5	Curvilinear translation - Review of kinematics -projectile motion - simple problems to review the concepts - introduction to kinetics - equation of motion - illustration of the concepts using numerical exercises.	CO3, CO4 & CO5	1
4.6	Extended problem solving – rectilinear and curvilinear translation.	CO3, CO4 & CO5	1
4.7	Concepts on Impulse momentum equation and work energy equation (rectilinear translation – discussions to bring out difference between elastic and inelastic collusions). Concepts on Moment of momentum and work energy equation	CO1 and	1
5	(curvilinear translation). Module 5		Total: 7
5.1	Rotation – kinematics of rotation- equation of motion for a rigid body rotating about a fixed axis – simple problems for illustration.	CO1 and	1
5.2	Rotation under a constant moment – teacher assisted problem solving.	CO3,CO4 and CO5	1
5.3	Rotation under a constant moment - extended problem solving.	CO3, CO4 and CO5	1
5.4	Plane motion of rigid body- instantaneous centre of rotation (concept only).	CO1 and	1
5.5	Introduction to harmonic oscillation —free vibrations - simple harmonic motion — differential equation and solution. Degree of freedom — examples of single degree of freedom (SDOF) systems — Idealisation of mechanical systems as spring-mass systems (concept only).	CO1 and CO2	1

	SDOF spring mass system -equation of motion - undamped free			1
	vibration response - concept of natural frequency.	CO1 a	nd	
5.6	Free vibration response due to initial conditions.	CO2		
	Simple problems on determination of natural frequency and free			
	vibration response to test the understanding level.			
F 7	Free vibration analysis of SDOF spring-mass systems – Problem solving	CO1and		1
5.7	Effect of damping on free vibration response (concept only).	CO2		
	A PART OF BUILDING BY A HOUSE			



EST	PROGRAMING IN C	CATEGORY	L	т	Р	CREDIT	YEAR OF INTRODUCTION
102		ESC	2	1	2	4	2019

Preamble: The syllabus is prepared with the view of preparing the Engineering Graduates capable of writing readable C programs to solve computational problems that they may have to solve in their professional life. The course content is decided to cover the essential programming fundamentals which can be taught within the given slots in the curriculum. This course has got 2 Hours per week for practicing programming in C. A list showing 24 mandatory programming problems are given at the end. The instructor is supposed to give homework/assignments to write the listed programs in the rough record as and when the required theory part is covered in the class. The students are expected to come prepared with the required program written in the rough record for the lab classes.

Prerequisite: NIL

Course Outcomes: After the completion of the course the student will be able to

CO 1	Analyze a computational problem and develop an algorithm/flowchart to find its solution
CO 2	Develop readable* C programs with branching and looping statements, which uses Arithmetic, Logical, Relational or Bitwise operators.
CO 3	Write readable C programs with arrays, structure or union for storing the data to be processed
CO 4	Divide a given computational problem into a number of modules and develop a readable multi-function C program by using recursion if required, to find the solution to the computational problem
CO 5	Write readable C programs which use pointers for array processing and parameter passing
CO 6	Develop readable C programs with files for reading input and storing output

readable* - readability of a program means the following:

- 1. Logic used is easy to follow
- 2. Standards to be followed for indentation and formatting
- 3. Meaningful names are given to variables
- 4. Concise comments are provided wherever needed

Mapping of course outcomes with program outcomes

	PO1	PO2	PO3	PO4	PO5	PO6	PO7	PO8	PO9	PO10	PO11	PO12
CO1	Ø	0	0	0		Ø				Ø	②	Ø
CO2	0	0	0	0	0					0		②
CO3	0	0	0	0	0	Ĭ,	١,	Ň		0	7	Ø
CO4	Ø	0	0	0	0	H	K	7		0	②	②
CO5	0	0			0		÷			0		②
CO6	0	Ø			Ø					0		Ø

Assessment Pattern

	Continuous A	ssessment Tests	End Semester Examination Marks	
Bloom's Category	Test 1 (Marks)	Test 2 (Marks)		
Remember	15	10	25	
Understand	10	15	25	
Apply	20	20	40	
Analyse	5	5	10	
Evaluate			1	
Create	30	4.0		

Mark distribution

Total Marks	CIE	ESE	ESE Duration
	Marks	Marks	
150	50	100	3 hours

Continuous Internal Evaluation Pattern:

Attendance : 10 marks

Continuous Assessment Test 1 (for theory, for 2 hrs) : 20 marks

Continuous Assessment Test 2 (for lab, internal examination, for 2 hrs) : 20 marks

Internal Examination Pattern: There will be two parts; Part A and Part B. Part A contains 5 questions with 2 questions from each module (2.5 modules \times 2 = 5), having 3 marks for each question. Students should answer all questions. Part B also contains 5 questions with 2 questions from each module (2.5 modules \times 2 = 5), of which a student should answer any one. The questions should not have subdivisions and each one carries 7 marks.

End Semester Examination Pattern: There will be two parts; Part A and Part B. Part A contains 10 questions with 2 questions from each module, having 3 marks for each question. Students should answer all questions. Part B contains 2 questions from each module of which a student should answer any one. Each question can have maximum 2 sub-divisions and carry 14 marks.

Sample Course Level Assessment Questions

Course Outcome 1 (CO1): Write an algorithm to check whether largest of 3 natural numbers is prime or not. Also, draw a flowchart for solving the same problem.

Course Outcome 2 (CO2): Write an easy to read C program to process a set of n natural numbers and to find the largest even number and smallest odd number from the given set of numbers. The program should not use division and modulus operators.

Course Outcome 3(CO3):Write an easy to read C program to process the marks obtained by n students of a class and prepare their rank list based on the sum of the marks obtained. There are 3 subjects for which examinations are conducted and the third subject is an elective where a student is allowed to take any one of the two courses offered.

Course Outcome 4 (CO4): Write an easy to read C program to find the value of a mathematical function f which is defined as follows. f(n) = n! / (sum of factors of n), if n is not prime and f(n) = n! / (sum of digits of n), if n is prime.

Course Outcome 5 (CO5): Write an easy to read C program to sort a set of n integers and to find the number of unique numbers and the number of repeated numbers in the given set of numbers. Use a function which takes an integer array of n elements, sorts the array using the Bubble Sorting Technique and returns the number of unique numbers and the number of repeated numbers in the given array.

Course Outcome 6 (CO6): Write an easy to read C program to process a text file and to print the Palindrome words into an output file.

Model Question paper

PAGES:3

(10x3=30)

(4)

QP CODE:

Reg No	:
Name	:
АРЈ АВ	DUL KALAM TECHNOLOGICAL UNIVERSITY FIRST SEMESTER B.TECH DEGREE EXAMINATION, MONTH & YEAR
	Course Code: EST 102
	Course Name: Programming in C (Common to all programs)
Max.M	arks:100 Duration: 3 Hours
	PART A
	Answer all Questions. Each question carries 3 Marks
1.	Write short note on processor and memory in a computer.
2.	What are the differences between compiled and interpreted languages? Give example for
	each.
3.	Write a C program to read a Natural Number through keyboard and to display the reverse
	of the given number. For example, if "3214567" is given as input, the output to be shown is "7654123".
4.	Is it advisable to use <i>goto</i> statements in a C program? Justify your answer.
5.	Explain the different ways in which you can declare & initialize a single dimensional array.
6.	Write a C program to read a sentence through keyboard and to display the count of white
	spaces in the given sentence.
7.	What are the advantages of using functions in a program?
8.	With a simple example program, explain scope and life time of variables in C.
9.	Write a function in C which takes the address of a single dimensional array (containing a
	finite sequence of numbers) and the number of numbers stored in the array as arguments
	and stores the numbers in the same array in reverse order. Use pointers to access the
	elements of the array.

Part B

10. With an example, explain the different modes of opening a file.

Answer any one Question from each module. Each question carries 14 Marks

- 11. (a) Draw a flow chart to find the position of an element in a given sequence, using linear searching technique. With an example explain how the flowchart finds the position of a given element.(10)
 - (b) Write a pseudo code representing the flowchart for linear searching.

12	example.	th an (10)
	(b) Write an algorithm representing the flowchart for bubble sort.	(4)
13	 (a) Write a C program to read an English Alphabet through keyboard and display wh the given Alphabet is in upper case or lower case. (b) Explain how one can use the builtin function in C, scanfto read values of different types. Also explain using examples how one can use the builtin function in C, printffo formatting. 	(6) data
	OR	
14	. (a) With suitable examples, explain various operators in C. (b) Explain how characters are stored and processed in C.	(10) (4)
15	. (a) Write a function in C which takes a 2-Dimensional array storing a matrix of number the order of the matrix (number of rows and columns) as arguments and displays the	
	of the elements stored in each row.	(6)
	(b) Write a C program to check whether a given matrix is a diagonal matrix. OR	(8)
16	. (a) Without using any builtin string processing function like strlen, strcat etc., wi	rite a
	program to concatenate two strings. (b) Write a C program to perform bubble sort.	(8) (6)
17	. (a) Write a function namely <i>myFact</i> in C to find the factorial of a given number. Also, we another function in C namely <i>nCr</i> which accepts two positive integer parameters <i>n</i> and a returns the value of the mathematical function <i>C(n,r)</i> (n! / (r! x (n - r)!)). The function <i>n</i> expected to make use of the factorial function <i>myFact</i> . (b) What is recursion? Give an example.	r and
	OR	
18	(a) With a suitable example, explain the differences between a structure and a union	in C. (6)
	(b) Declare a structure namely <i>Student</i> to store the details (<i>roll number, name, mark_f</i> of a student. Then, write a program in C to find the average mark obtained by the student a class for the subject <i>Programming in C</i> (using the field <i>mark_for_C</i>). Use arrestructures to store the required data	dents
19	. (a) With a suitable example, explain the concept of pass by reference. (b) With a suitable example, explain how pointers can help in changing the content single dimensionally array passed as an argument to a function in	
	OR	(8)

20. (a) Differentiate between sequential files and random access files?

(4)

- (b) Using the prototypes explain the functionality provided by the following functions. (10) rewind()
 - i. fseek()
 - ii. ftell()
 - iii. fread()
 - iv. fwrite() (14X5=70)

SYLLABUS

Programming in C (Common to all disciplines)

Module 1

Basics of Computer Hardware and Software

Basics of Computer Architecture: processor, Memory, Input& Output devices

Application Software & System software: Compilers, interpreters, High level and low level languages Introduction to structured approach to programming, Flow chart Algorithms, Pseudo code (bubble sort, linear search - algorithms and pseudocode)

Module 2

Program Basics

Basic structure of C program: Character set, Tokens, Identifiers in C, Variables and Data Types, Constants, Console IO Operations, printf and scanf

Operators and Expressions: Expressions and Arithmetic Operators, Relational and Logical Operators, Conditional operator, size of operator, Assignment operators and Bitwise Operators. Operators Precedence

Control Flow Statements: If Statement, Switch Statement, Unconditional Branching using goto statement, While Loop, Do While Loop, For Loop, Break and Continue statements. (Simple programs covering control flow)

Module 3

Arrays and strings

Arrays Declaration and Initialization, 1-Dimensional Array, 2-Dimensional Array
String processing: In built String handling functions (strlen, strcpy, strcat and strcmp, puts, gets)
Linear search program, bubble sort program, simple programs covering arrays and strings

Module 4

Working with functions

Introduction to modular programming, writing functions, formal parameters, actual parameters Pass by Value, Recursion, Arrays as Function Parameters structure, union, Storage Classes, Scope and life time of variables, *simple programs using functions*

Module 5

Pointers and Files

Basics of Pointer: declaring pointers, accessing data though pointers, NULL pointer, array access using pointers, pass by reference effect

File Operations: open, close, read, write, append

Sequential access and random access to files: In built file handlingfunctions (rewind(), fseek(), ftell(), feof(), fread(), fwrite()), simple programs covering pointers and files.

Text Books

- 1. Schaum Series, Gottfried B.S., Tata McGraw Hill, Programming with C
- 2. E. Balagurusamy, Mcgraw Hill, Programming in ANSI C
- 3. Asok N Kamthane, Pearson, Programming in C
- 4. Anita Goel, Pearson, Computer Fundamentals

Reference Books

- 1. Anita Goel and Ajay Mittal, Pearson, Computer fundamentals and Programming in C
- 2. Brian W. Kernighan and Dennis M. Ritchie, Pearson, C Programming Language
- 3. Rajaraman V, PHI, Computer Basics and Programming in C
- 4. Yashavant P, Kanetkar, BPB Publications, Let us C

Course Contents and Lecture Schedule

	Module 1: Basics of Computer Hardware and Software	(7 hours)
1.1	Basics of Computer Architecture: Processor, Memory, Input& Output devices	2 hours
1.2	Application Software & System software: Compilers, interpreters, High level and low level languages	2 hours
1.3	Introduction to structured approach to programming, Flow chart	1 hours
1.4	Algorithms, Pseudo code (bubble sort, linear search - algorithms and pseudocode)	2 hours
Modul	e 2: Program Basics	(8 hours)
2.1	Basic structure of C program: Character set, Tokens, Identifiers in C, Variables and Data Types , Constants, Console IO Operations, printf and scanf	2 hours
2.2	Operators and Expressions: Expressions and Arithmetic Operators, Relational and Logical Operators, Conditional operator, sizeof operator, Assignment operators and Bitwise Operators. Operators Precedence	2 hours

2.3	Control Flow Statements: If Statement, Switch Statement, Unconditional Branching using goto statement, While Loop, Do While Loop, For Loop, Break and Continue statements. (Simple programs covering control flow)						
Modul	e 3: Arrays and strings:	(6 hours)					
3.1	Arrays Declaration and Initialization, 1-Dimensional Array, 2-Dimensional Array	2 hours					
3.2	String processing: In built String handling functions(<i>strlen, strcpy, strcat and strcmp, puts, gets</i>)	2 hours					
3.3	Linear search program, bubble sort program, simple programs covering arrays and strings	3 hours					
Modul	e 4: Working with functions	(7 hours)					
4.1	Introduction to modular programming, writing functions, formal parameters, actual parameters	2 hours					
4.2	Pass by Value, Recursion, Arrays as Function Parameters	2 hours					
4.3	structure, union, Storage Classes, Scope and life time of variables, simple programs using functions	3 hours					
Modul	e 5: Pointers and Files	(7 hours)					
5.1	Basics of Pointer: declaring pointers, accessing data though pointers, NULL pointer, array access using pointers, pass by reference effect	3 hours					
5.2	File Operations: open, close, read, write, append	1 hours					
5.3	Sequential access and random access to files: In built file handlingfunctions (rewind() ,fseek(), ftell(), feof(), fread(), fwrite()), simple programs covering pointers and files.	2 hours					

C PROGRAMMING LAB (Practical part of EST 102, Programming in C)

Assessment Method: The Academic Assessment for the Programming lab should be done internally by the College. The assessment shall be made on 50 marks and the mark is divided as follows: Practical Records/Outputs - 20 marks (internal by the College), Regular Lab Viva - 5 marks (internal by the College), Final Practical Exam – 25 marks (internal by the College).

The mark obtained out of 50 will be converted into equivalent proportion out of 20 for CIE computation.

LIST OF LAB EXPERIMENTS

- 1. Familiarization of Hardware Components of a Computer
- 2. Familiarization of Linux environment How to do Programming in C with Linux
- 3. Familiarization of console I/O and operators in C
 - i) Display "Hello World"
 - ii) Read two numbers, add them and display theirsum
 - iii) Read the radius of a circle, calculate its area and display it
- iv)Evaluate the arithmetic expression ((a -b / c * d + e) * (f +g)) and display its solution. Read the values of the variables from the user through console.
- **4**. Read 3 integer values and find the largest amoung them.
- **5**. Read a Natural Number and check whether the number is prime or not
- 6. Read a Natural Number and check whether the number is Armstrong or not
- 7. Read n integers, store them in an array and find their sum and average
- **8**. Read n integers, store them in an array and search for an element in the array using an algorithm for Linear Search
- **9**. Read n integers, store them in an array and sort the elements in the array using Bubble Sort algorithm
- 10. Read a string (word), store it in an array and check whether it is a palindrome word or not.
- **11.**Read two strings (each one ending with a \$ symbol), store them in arrays and concatenate them without using library functions.
- 12. Read a string (ending with a \$ symbol), store it in an array and count the number of vowels, consonants and spaces in it.
- **13.** Read two input each representing the distances between two points in the Euclidean space, store these in structure variables and add the two distance values.
- **14**. Using structure, read and print data of n employees (*Name*, *Employee Id and Salary*)
- **15.** Declare a union containing 5 string variables (*Name, House Name, City Name, State and Pin code*) each with a length of C_SIZE (user defined constant). Then, read and display the address of a person using a variable of the union.
- 16. Find the factorial of a given Natural Number n using recursive and non recursive functions
- 17. Read a string (word), store it in an array and obtain its reverse by using a user defined function.
- **18.** Write a menu driven program for performing matrix addition, multiplication and finding the transpose. Use functions to (i) read a matrix, (ii) find the sum of two matrices, (iii) find the product of two matrices, (i) find the transpose of a matrix and (v) display a matrix.
- **19.** Do the following using pointers
 - i) add two numbers
 - ii) swap two numbers using a user defined function
- 20. Input and Print the elements of an array using pointers
- **21.** Compute sum of the elements stored in an array using pointers and user defined function.
- 22. Create a file and perform the following
 - iii) Write data to the file
 - iv) Read the data in a given file & display the file content on console
 - v) append new data and display on console
- **23**. Open a text input file and count number of characters, words and lines in it; and store the results in an output file.

HUN	PROFESSIONAL COMMUNICATION	CATEGORY	L	T	Р	CREDIT
102		MNC	2	0	2	

Preamble: Clear, precise, and effective communication has become a *sine qua non* in today's information-driven world given its interdependencies and seamless connectivity. Any aspiring professional cannot but master the key elements of such communication. The objective of this course is to equip students with the necessary skills to listen, read, write, and speak so as to comprehend and successfully convey any idea, technical or otherwise, as well as give them the necessary polish to become persuasive communicators.

Prerequisite: None

Course Outcomes: After the completion of the course the student will be able to

CO 1	Develop vocabulary and language skills relevant to engineering as a profession										
CO 2	Analyze, interpret and effectively summarize a variety of textual content										
CO 3	Create effective technical presentations										
CO 4	Discuss a given technical/non-technical topic in a group setting and arrive at										
	generalizations/consensus										
CO 5	Identify drawbacks in listening patterns and apply listening techniques for specific needs										
CO 6	Create professional and technical documents that are clear and adhering to all the										
	necessary conventions										

Mapping of course outcomes with program outcomes

	PO 1	PO 2	PO 3	PO 4	PO 5	PO 6	PO 7	PO 8	PO 9	PO	PO	РО
										10	11	12
CO 1						7.70				3		2
CO 2										1		3
CO 3						1			1	3		
CO 4										3		1
CO 5		1							2	3		
CO 6	1					1			1	3		

Mark distribution

Total Marks	CIE	ESE	ESE Duration
100	50	50	2 hours

Continuous Internal Evaluation

Total Marks: 50

Attendance : 10 marks
Regular assessment : 25 marks

Series test (one test only, should include verbal aptitude for placement and higher studies, this test

: 15 marks

will be conducted for 50 marks and reduced to 15)

Regular assessment

Project report presentation and Technical presentation through PPT : 7.5 marks
Listening Test : 5 marks
Group discussion/mock job interview : 7.5 marks
Resume submission : 5 marks

End Semester Examination Total Marks: 50, Time: 2 hrs.

Course Level Assessment Questions

Course Outcome 1 (CO1):

1. List down the ways in which gestures affect verbal communication.

2. Match the words and meanings

Ambiguous promotion

Bona fide referring to whole

Holistic not clear Exaltation genuine

3. Expand the following Compound Nouns - a. Water supply. b. Object recognition. c. Steam turbine

Course Outcome 2 (CO2)

1. Read the passage below and prepare notes:

Mathematics, rightly viewed, possesses not only truth, but supreme beauty—a beauty cold and austere, like that of sculpture, without appeal to any part of our weaker nature, without the gorgeous trappings of painting or music, yet sublimely pure, and capable of a stern perfection such as only the greatest art can show. The true spirit of delight, the exaltation, the sense of being more than man, which is the touchstone of the highest excellence, is to be found in mathematics as surely as in poetry. What is best in mathematics deserves not merely to be learnt as a task, but to be assimilated as a part of daily thought, and brought again and again before the mind with everrenewed encouragement. Real life is, to most men, a long second-best, a perpetual compromise between the ideal and the possible; but the world of pure reason knows no compromise, no practical limitations, no barrier to the creative activity embodying in splendid edifices the passionate aspiration after the perfect from which all great work springs. Remote from human passions, remote even from the pitiful facts of nature, the generations have gradually created an ordered cosmos, where pure thought can dwell as in its natural home, and where one, at least, of our nobler impulses can escape from the dreary exile of the actual world.

So little, however, have mathematicians aimed at beauty, that hardly anything in their work has had this conscious purpose. Much, owing to irrepressible instincts, which were better than avowed

beliefs, has been moulded by an unconscious taste; but much also has been spoilt by false notions of what was fitting. The characteristic excellence of mathematics is only to be found where the reasoning is rigidly logical: the rules of logic are to mathematics what those of structure are to architecture. In the most beautiful work, a chain of argument is presented in which every link is important on its own account, in which there is an air of ease and lucidity throughout, and the premises achieve more than would have been thought possible, by means which appear natural and inevitable. Literature embodies what is general in particular circumstances whose universal significance shines through their individual dress; but mathematics endeavours to present whatever is most general in its purity, without any irrelevant trappings.

How should the teaching of mathematics be conducted so as to communicate to the learner as much as possible of this high ideal? Here experience must, in a great measure, be our guide; but some maxims may result from our consideration of the ultimate purpose to be achieved.

- From "On the teaching of mathematics" Bertrand Russell
- **2.** Enumerate the advantages and disadvantages of speed reading. Discuss how it can impact comprehension.

Course Outcome 3(CO3):

- 1. What are the key elements of a successful presentation?
- 2. Elucidate the importance of non-verbal communication in making a presentation
- 3. List out the key components in a technical presentation.

Course Outcome 4 (CO4):

- 1. Discuss: 'In today's world, being a good listener is more important than being a good Speaker.'
- 2. Listen to a video/live group discussion on a particular topic, and prepare a brief summary of the proceedings.
- 3. List the do's and don'ts in a group discussion.

Course Outcome 5 (CO5):

- 1. Watch a movie clip and write the subtitles for the dialogue.
- 2. What do you mean by barriers to effective listening? List ways to overcome each of these.
- 3. What are the different types of interviews? How are listening skills particularly important in Skype/telephonic interviews?

Course Outcome 6 (CO6):

- **1.** Explain the basic structure of a technical report.
- 2. You have been offered an internship in a much sought-after aerospace company and are very excited about it. However, the dates clash with your series tests. Write a letter to the Manager University Relations of the company asking them if they can change the dates to coincide with your vacation.
- 3. You work in a well-reputed aerospace company as Manager University Relations. You are in charge of offering internships. A student has sent you a letter requesting you to change the dates allotted to him since he has series exams at that time. But there are no vacancies available during the period he has requested for. Compose an e-mail informing him of this and suggest that he try to arrange the matter with his college.

Syllabus

Module 1

Use of language in communication: Significance of technical communication Vocabulary Development: technical vocabulary, vocabulary used in formal letters/emails and reports, sequence words, misspelled words, compound words, finding suitable synonyms, paraphrasing, verbal analogies. Language Development: subject-verb agreement, personal passive voice, numerical adjectives, embedded sentences, clauses, conditionals, reported speech, active/passive voice.

Technology-based communication: Effective email messages, slide presentations, editing skills using software. Modern day research and study skills: search engines, repositories, forums such as Git Hub, Stack Exchange, OSS communities (MOOC, SWAYAM, NPTEL), and Quora; Plagiarism

Module 2

Reading, Comprehension, and Summarizing: Reading styles, speed, valuation, critical reading, reading and comprehending shorter and longer technical articles from journals, newspapers, identifying the various transitions in a text, SQ3R method, PQRST method, speed reading. Comprehension: techniques, understanding textbooks, marking and underlining, Note-taking: recognizing non-verbal cues.

Module 3

Oral Presentation: Voice modulation, tone, describing a process, Presentation Skills: Oral presentation and public speaking skills, business presentations, Preparation: organizing the material, self-Introduction, introducing the topic, answering questions, individual presentation practice, presenting visuals effectively.

Debate and Group Discussions: introduction to Group Discussion (GD), differences between GD and debate; participating GD, understanding GD, brainstorming the topic, questioning and clarifying, GD strategies, activities to improve GD skills

Module 4

Listening and Interview Skills Listening: Active and Passive listening, listening: for general content, to fill up information, intensive listening, for specific information, to answer, and to understand. Developing effective listening skills, barriers to effective listening, listening to longer technical talks, listening to classroom lectures, talks on engineering /technology, listening to documentaries and making notes, TED talks.

Interview Skills: types of interviews, successful interviews, interview etiquette, dress code, body language, telephone/online (skype) interviews, one-to-one interview & panel interview, FAQs related to job interviews

Module 5

Formal writing: Technical Writing: differences between technical and literary style. Letter Writing (formal, informal and semi formal), Job applications, Minute preparation, CV preparation (differences between Bio-Data, CV and Resume), and Reports. Elements of style, Common Errors in Writing: describing a process, use of sequence words, Statements of Purpose, Instructions, Checklists.

Analytical and issue-based Essays and Report Writing: basics of report writing; Referencing Style (IEEE Format), structure of a report; types of reports, references, bibliography.

Lab Activities

Written: Letter writing, CV writing, Attending a meeting and Minute Preparation, Vocabulary Building

Spoken: Phonetics, MMFS (Multimedia Feedback System), Mirroring, Elevator Pitch, telephone etiquette, qualities of a good presentation with emphasis on body language and use of visual aids.

Listening: Exercises based on audio materials like radio and podcasts. Listening to Song. practice and exercises.

Reading: Speed Reading, Reading with the help of Audio Visual Aids, Reading Comprehension Skills **Mock interview and Debate/Group Discussion**: concepts, types, Do's and don'ts- intensive practice

Reference Books

- 1. English for Engineers and Technologists (Combined edition, Vol. 1 and 2), Orient Blackswan 2010.
- 2. Meenakshi Raman and Sangeetha Sharma,"Technical Communication: Principles and Practice", 2nd Edition, Oxford University Press, 2011
- 3. Stephen E. Lucas, "The Art of Public Speaking", 10th Edition; McGraw Hill Education, 2012.
- 4. Ashraf Rizvi, "Effective Technical Communication", 2nd Edition, McGraw Hill Education, 2017.
- 5. William Strunk Jr. & E.B. White, "The Elements of Style", 4th Edition, Pearson, 1999.
- 6. David F. Beer and David McMurrey, Guide to writing as an Engineer, John Willey. New York, 2004.
- 7. Goodheart-Willcox, "Professional Communication", First Edition, 2017.
- 8. Training in Interpersonal Skills: Tips for Managing People at Work, Pearson Education, India, 6 edition, 2015.
- 9. The Ace of Soft Skills: Attitude, Communication and Etiquette for Success, Pearson Education; 1 edition, 2013.
- 10. Anand Ganguly, "Success in Interview", RPH, 5th Edition, 2016.
- 11. Raman Sharma, "Technical Communications", Oxford Publication, London, 2004.

CYL	ENGINEERING CHEMISTRY LAB	CATEGORY	L	T	Р	CREDIT
120		BSC	0	0	2	1

Preamble: To impart scientific approach and to familiarize with the experiments in chemistry relevant for research projects in higher semesters

Prerequisite: Experiments in chemistry introduced at the plus two levels in schools

Course outcomes: After the completion of the course the students will be able to

CO 1	Understand and practice different techniques of quantitative chemical analysis to
	generate experimental skills and apply these skills to various analyses
CO 2	Develop skills relevant to synthesize organic polymers and acquire the practical skill to
	use TLC for the identification of drugs
CO 3	Develop the ability to understand and explain the use of modern spectroscopic
	techniques for analysing and interpreting the IR spectra and NMR spectra of some
	organic compounds
CO 4	Acquire the ability to understand, explain and use instrumental techniques for chemical
	analysis
CO 5	Learn to design and carry out scientific experiments as well as accurately record and
	analyze the results of such experiments
CO 6	Function as a member of a team, communicate effectively and engage in further
	learning. Also understand how ch <mark>e</mark> mistry addresses social, economical and
	environmental problems and why it is an integral part of curriculum

Mapping of course outcomes with program outcomes

	PO 1	PO 2	PO 3	PO 4	PO 5	PO 6	PO 7	PO 8	PO 9	PO	РО	РО
						75-	-4			10	11	12
CO 1	3				2							3
CO 2	3				3							3
CO 3	3				3	-(1)						3
CO 4	3				3							3
CO 5	3				1							3
CO 6	3				1							3

Mark distribution

Total Marks	CIE	ESE	ESE
	marks	marks	Duration(Internal)
100	100	-	1 hour

Continuous Internal Evaluation Pattern:

Attendance : 20 marks

Class work/ Assessment/Viva-voce : 50 marks

End semester examination (Internally by college) : 30 marks

End Semester Examination Pattern: Written Objective Examination of one hour

SYLLABUS

LIST OF EXPERIMENTS (MINIMUM 8 MANDATORY)

- 1. Estimation of total hardness of water-EDTA method
- 2. Potentiometric titration
- 3. Determination of cell constant and conductance of solutions.
- 4. Calibration of pH meter and determination of pH of a solution
- 5. Estimation of chloride in water
- 6. Identification of drugs using TLC
- 7. Determination of wavelength of absorption maximum and colorimetric estimation of Fe³⁺ in solution
- 8. Determination of molar absorptivity of a compound (KMnO₄ or any water soluble food colorant)
- 9. Synthesis of polymers (a) Urea-formaldehyde resin (b) Phenol-formaldehyde resin
- 10. Estimation of iron in iron ore
- 11. Estimation of copper in brass
- 12. Estimation of dissolved oxygen by Winkler's method
- 13. (a) Analysis of IR spectra (minimum 3 spectra) (b) Analysis of ¹H NMR spectra minimum 3 spectra)
- 14. Flame photometric estimation of Na⁺ to find out the salinity in sand
- 15. Determination of acid value of a vegetable oil
- 16. Determination of saponification of a vegetable oil

Reference Books

- 1. G. Svehla, B. Sivasankar, "Vogel's Qualitative Inorganic Analysis", Pearson, 2012.
- 2. R. K. Mohapatra, "Engineering Chemistry with Laboratory Experiments", PHI Learning, 2017.
- 3. Muhammed Arif, "Engineering Chemistry Lab Manual", Owl publishers, 2019.
- 4. Ahad J., "Engineering Chemistry Lab manual", Jai Publications, 2019.
- 5. Roy K Varghese, "Engineering Chemistry Laboratory Manual", Crownplus Publishers, 2019.
- 6. Soney C George, Rino Laly Jose, "Lab Manual of Engineering Chemistry", S. Chand & Company Pvt Ltd, New Delhi, 2019.

ESL 120	CIVIL & MECHANICAL WORKSHOP	CATEGORY	L	Т	P	CREDIT	YEAR OF INTRODUCTION
	WORKSHOP		0	0	2	1	2019

Preamble: The course is designed to train the students to identify and manage the tools, materials and methods required to execute an engineering project. Students will be introduced to a team working environment where they develop the necessary skills for planning, preparing and executing an engineering project.

To enable the student to familiarize various tools, measuring devices, practices and different methods of manufacturing processes employed in industry for fabricating components.

Prerequisite: None

Course Outcomes: After the completion of the course the student will be able to:

Course Outcome	Course Outcome Description
CO 1	Name different devices and tools used for civil engineering measurements
CO 2	Explain the use of various tools and devices for various field measurements
CO 3	Demonstrate the steps involved in basic civil engineering activities like plot measurement, setting out operation, evaluating the natural profile of land, plumbing and undertaking simple construction work.
CO 4	Choose materials and methods required for basic civil engineering activities like field measurements, masonry work and plumbing.
CO 5	Compare different techniques and devices used in civil engineering measurements
CO 6	Identify Basic Mechanical workshop operations in accordance with the material and objects
CO 7	Apply appropriate Tools and Instruments with respect to the mechanical workshop trades
CO 8	Apply appropriate safety measures with respect to the mechanical workshop trades

Mapping of course outcomes with program outcomes:

	PO 1	PO 2	PO 3	PO 4	PO 5	PO 6	PO 7	PO 8	PO 9	PO 10	PO 11	PO 12
CO 1	1	-	-	-	1	1	-	-	2	2	-	-
CO 2	1	-	-	-	1	1	-	-	2	2	-	-
CO 3	1	-	-	-	1	1	-	2	2	2	1	-
CO 4	1	-	-	-	1	1	-	2	2	2	1	1
CO 5	1	-	-	-	1	1	-	-	2	2		1
CO 6	2											

CO 7	2						
CO 8	2						

Mark distribution

Total Marks	CIE	ESE	ESE Duration
100	70	30	1 hour

Assessment Procedure: Total marks allotted for the course is 100 marks. CIE shall be conducted for 70 marks and ESE for 30 marks. CIE should be done for the work done by the student and also viva voce based on the work done on each practical session. ESE shall be evaluated by written examination of one hour duration conducted internally by the institute.

Continuous Internal Evaluation Pattern:

Attendance : 20 marks
Class work/ Assessment / Viva-voce : 50 marks
End semester examination (Internally by college) : 30 marks

End Semester Examination Pattern: Written Objective Examination of one hour

SYLLABUS

PART 1

CIVIL WORKSHOP

- Exercise 1. Calculate the area of a built-up space and a small parcel of land- Use standard measuring tape and digital distance measuring devices
- Exercise 2. (a) Use screw gauge and vernier calliper to measure the diameter of a steel rod and thickness of a flat bar
 - (b) Transfer the level from one point to another using a water level
 - (c) Set out a one room building with a given plan and measuring tape
- Exercise 3. Find the level difference between any two points using dumpy level
- Exercise 4. (a) Construct a $1\frac{1}{2}$ thick brick wall of 50 cm height and 60 cm length using English bond. Use spirit level to assess the tilt of walls.
 - (b) Estimate the number of different types of building blocks to construct this wall.

- Exercise 5. (a) Introduce the students to plumbing tools, different types of pipes, type of connections, traps, valves ,fixtures and sanitary fittings.
 - (b) Install a small rainwater harvesting installation in the campus

Reference Books:

- 1. Khanna P.N, "Indian Practical Civil Engineering Handbook", Engineers Publishers.
- 2. Bhavikatti. S, "Surveying and Levelling (Volume 1)", I.K. International Publishing House
- 3. Arora S.P and Bindra S.P, "Building Construction", Dhanpat Rai Publications
- 4. S. C. Rangwala, "Engineering Materials," Charotar Publishing House.

PART II

MECHANICAL WORKSHOP

LIST OF EXERCISES

(Minimum EIGHT units mandatory and FIVE models from Units 2 to 8 mandatory)

UNIT 1:- General: Introduction to workshop practice, Safety precautions, Shop floor ethics, Basic First Aid knowledge.

Study of mechanical tools, components and their applications: (a) Tools: screw drivers, spanners, Allen keys, cutting pliers etc and accessories (b) bearings, seals, O-rings, circlips, keys etc.

UNIT 2:- Carpentry: Understanding of carpentry tools

Minimum any one model

1. T – Lap joint 2. Cross lap joint 3. Dovetail joint 4. Mortise joints

UNIT 3:- Foundry: Understanding of foundry tools

Minimum any one model

1.Bench Molding 2. Floor Molding 3. Core making 4. Pattern making

UNIT 4: - Sheet Metal: Understanding of sheet metal working tools

Minimum any one model

- Cylindrical shape
- 2. Conical shape
- 3. Prismatic shaped job from sheet metal

UNIT 5: - Fitting: Understanding of tools used for fitting

Minimum any one model

- 1. Square Joint
- 2. V- Joint
- 3. Male and female fitting

UNIT 6: - Plumbing: Understanding of plumbing tools, pipe joints

Any one exercise on joining of pipes making use of minimum three types of pipe joints

UNIT 7: - Smithy: Understanding of tools used for smithy.

Demonstrating the forge-ability of different materials (MS, Al, alloy steel and cast steels) in cold and hot states.

Observing the qualitative difference in the hardness of these materials

Minimum any one exercise on smithy

- 1. Square prism
- 2. Hexagonal headed bolt
- 3. Hexagonal prism
- 4. Octagonal prism

UNIT 8: -Welding: Understanding of welding equipments

Minimum any one welding practice

Making Joints using electric arc welding. bead formation in horizontal, vertical and over head positions

UNIT 9: - Assembly: Demonstration only

Dissembling and assembling of

- 1. Cylinder and piston assembly
- 2. Tail stock assembly
- 3. Bicycle
- 4. Pump or any other machine

UNIT 10: - Machines: Demonstration and applications of the following machines

Shaping and slotting machine; Milling machine; Grinding Machine; Lathe; Drilling Machine.

UNIT 11: - Modern manufacturing methods: Power tools, CNC machine tools, 3D printing, Glass cutting.

Course Contents and Lecture Schedule:

No	Topic	No of Sessions
1	INTRODUCTION	
1.1	Workshop practice, shop floor precautions, ethics and First Aid knowledge. Studies of mechanical tools, components and their applications: (a) Tools: screw drivers, spanners, Allen keys, cutting pliers etc and accessories (b) bearings, seals, O-rings, circlips, keys etc	1
2	CARPENTRY	
2.1	Understanding of carpentry tools and making minimum one model	2

3	FOUNDRY			
3.1	Understanding of foundry tools and making minimum one model			
4	SHEET METAL			
4.1	Understanding of sheet metal working tools and making minimum one model	2		
5	FITTING	M		
5.1	Understanding of fitting tools and making minimum one model	2		
6	PLUMBING			
6.1	Understanding of pipe joints and plumbing tools and making minimum one model	2		
7	SMITHY			
7.1	Understanding of smithy tools and making minimum one model			
8	WELDING			
8.1	Understanding of welding equipments and making minimum one model	2		
9	ASSEMBLY			
9.1	Demonstration of assembly and dissembling of multiple parts components			
10	MACHINES			
10.1	Demonstration of various machines	1		
11	MODERN MANUFACTURING METHODS			
11.1	Demonstrations of: power tools, CNC Machine tools, 3D printing, Glass cutting	1		